

Invested In Our Energy Future

CANADIAN OIL SANDS LIMITED

ANNUAL INFORMATION FORM

For the Year Ended December 31, 2014

TABLE OF CONTENTS

GLOSSARY	1
ADDITIONAL GAAP FINANCIAL MEASURES	
FORWARD-LOOKING INFORMATION ADVISORY	5
ORGANIZATIONAL STRUCTURE	
Canadian Oil Sands Structure	
Intercorporate Relationships	
GENERAL DEVELOPMENT OF THE BUSINESS	8
Overview	
Canadian Oil Sands Three Year History	
Syncrude Overview	
Syncrude Three Year History	
Business Developments in 2015	
NARRATIVE DESCRIPTION OF THE BUSINESS	14
Syncrude	
Mining	
Extraction	
Upgrading	
Utilities and Offsites	
Marketing	
Competition	
Seasonal and Other Cyclical Factors	
Regulation of Operations	
Environmental Regulation and Protection	
General	
Land Use	
Reclamation	
Greenhouse Gas Emissions	
Tailings	
Industry Collaboration Initiatives	
Lease Tenure	
Crown Royalties	
Employees	
RISK FACTORS	
Risks Relating to Canadian Oil Sands' Business	
Risks Relating to the Corporation or Common Shares	
RESERVES DATA AND OTHER INFORMATION	
Significant Factors or Uncertainties Affecting Reserves and Resources Data	
Summary of Reserves as at December 31, 2014	
Forecast Prices Used in Estimates	
Reconciliation of Reserves by Principal Product Type Based on Forecast Prices and Costs	
Undeveloped Reserves by Principal Product Type Based on Forecast Prices and Costs	
Future Development Costs	
Other Oil and Gas Information	
Costs Incurred	
Reclamation and Closure	
Income Tax	
Crown Royalties	
Production Estimates	
Production History	
Reserve Life Index	
Resources	44

Conting	gent Resources	45			
Prospe	ctive Resources	46			
Dividend Histo	ry	47			
DESCRIPTION OF CA	PITAL STRUCTURE	47			
General Descri	ption	47			
	ghts Plan				
MARKET FOR SECU	RITIES	51			
Price Range an	d Trading Volumes of Common Shares	51			
	FICERS				
Officers		52			
Security Holding	1gs	53			
	rders, Bankruptcies, Penalties or Sanctions				
AUDIT COMMITTEE	INFORMATION	54			
	ee Charter				
Audit Committ	ee Composition	54			
	ee Pre-Approval Policies for Non-Audit Services				
	ee Oversight				
	ıditors				
INTEREST OF MANA	GEMENT AND OTHERS IN MATERIAL TRANSACTIONS	56			
	GS AND REGULATORY ACTIONS				
TRANSFER AGENT A	AND REGISTRAR	57			
INTEREST OF EXPERTS					
Pricewaterhous	eCoopers LLP	57			
	Consultants Ltd.				
MATERIAL CONTRACTS					
	MATION				
SCHEDULE "A" –	AUDIT COMMITTEE – TERMS OF REFERENCE				
SCHEDULE "B" -	FORM 51 – 101F2 – REPORT ON RESERVES DATA BY INDEPENDENT				
	QUALIFIED RESERVES EVALUATOR OR AUDITOR				
SCHEDULE "C" –	FORM 51 – 101F3 – REPORT OF MANAGEMENT AND DIRECTORS ON OIL AND GAS DISCLOSURE				

GLOSSARY

- "1506627" means 1506627 Alberta Ltd.:
- "ABCA" means the Business Corporations Act (Alberta), as amended from time to time, including the regulations promulgated thereunder;
- "AENV" means Alberta Environment;
- "AEPEA" means Environmental Protection and Enhancement Act (Alberta), as amended from time to time, including the regulations promulgated thereunder;
- "AER" means the Alberta Energy Regulator, the successor to the ERCB;
- "AESRD" means Alberta Environment and Sustainable Resource Development, the successor to AENV;
- "AEUB" means Alberta Energy Utilities Board;
- "AIF" means this Annual Information Form:
- "Alberta Crown Agreement" means the agreement dated as of February 4, 1975, and originally made between Her Majesty the Queen in Right of Alberta, Her Majesty the Queen in Right of Canada, Ontario Energy Corporation, Imperial Oil Limited, Canada-Cities Service, Ltd. and Gulf Oil Canada Limited, as amended;
- "AOSPL" means Alberta Oil Sands Pipeline Limited;
- **"bitumen"** in its raw state, is a heavy oil. It is a naturally occurring viscous mixture, mainly containing hydrocarbons heavier than pentane, which is not recoverable at a commercial rate in its naturally occurring viscous state through a well without using enhanced recovery methods. When extracted, bitumen can be upgraded into crude oil and other petroleum products;
- "Board" or "Board of Directors" means the board of directors of the Corporation;
- "Canadian Arctic" means Canadian Arctic Gas Ltd.:
- "Canadian Oil Sands", "COS", "us", "we" or "our" means collectively the Corporation and all subsidiaries and partnerships of the Corporation;
- "coker" means a vessel in which bitumen is cracked into light fractions and coke is withdrawn to start the conversion process of bitumen to upgraded crude oil;
- "Common Shares" means the common shares in the capital of the Corporation;
- "Corporation" means Canadian Oil Sands Limited;
- "COSIA" means Canada's Oil Sands Innovation Alliance;
- "COSMI" means Canadian Oil Sands Marketing Inc.;
- "COSP" means Canadian Oil Sands Partnership #1, a general partnership formed under the laws of the Province of Alberta;

"conventional crude oil" means crude oil produced through wells by standard industry recovery methods for the production of crude oil;

"cracking" means a process which breaks large, complex hydrocarbon molecules into smaller, simpler compounds by means of heat (as in the case of a coker) or by means of catalytic hydrogen addition (as in the case of the LC finer);

"Crown royalty" or "Crown royalties" means the payments to be made to the Province of Alberta pursuant to the Syncrude Royalty Amending Agreement and the Syncrude Bitumen Royalty Option Agreement or under the generic Crown royalty regime;

"crude oil" means unrefined liquid hydrocarbons, excluding natural gas liquids;

"Directive 074" means Tailings Directive 074 (Tailings Performance Criteria and Requirements for Oil Sands Mining Schemes) of the AER;

"double roll crusher" means a large unit which crushes the oil sand and deposits the crushed oil sand on to a conveyor;

"ERCB" means the Energy Resources Conservation Board of Alberta, the successor to the AEUB;

"extraction" means the process of separating bitumen from oil sand;

"fluid fine tailings" are produced as a result of the extraction of bitumen from oil sand and consist of water, suspended fine clay particles and small amounts of residual hydrocarbon;

"GAAP" means generally accepted accounting principles in Canada;

"GHG" means greenhouse gas;

"Imperial Oil" means Imperial Oil Resources, a Syncrude Participant;

"LARP" means the Lower Athabasca Regional Plan;

"MD&A" means our management's discussion and analysis for the year ended December 31, 2014;

"MLX Project" means the proposed mine extension project at Syncrude's Mildred Lake mine;

"Moody's" means Moody's Investors Service;

"MSA" means the Management, Business and Technical Services Agreement dated November 1, 2006 between SCL and Imperial Oil and amended and restated as of May 1, 2007;

"naphtha" means a light fraction of crude oil used to make gasoline;

"Northward" means Northward Developments Ltd., the company formed to provide housing for certain SCL employees;

"oil sand(s)" is comprised of sand, bitumen, mineral rich clays and water;

"OSCA" means the Oil Sands Conservation Act (Alberta), as amended from time to time, including the regulations promulgated thereunder;

- "overburden" means material overlying oil sand that must be removed before mining, consisting of muskeg, glacial deposits and sand;
- "Ownership and Management Agreement" means the Ownership and Management Agreement dated February 4, 1975 among the Syncrude Participants and SCL, as amended;
- "REDA" means the Responsible Energy Development Act (Alberta), as amended from time to time, including the regulations promulgated thereunder;
- "residuum" means the fraction of bitumen that remains after the light ends have been distilled;
- "SCL" means Syncrude Canada Ltd., the operator of the Syncrude Project which is owned by the Syncrude Participants;
- "SCO" means the synthetic crude oil produced by Syncrude;
- "Senior Notes" means the outstanding senior notes of the Corporation as described on pages 58 to 59 of this AIF;
- "SER project" means Syncrude Emissions Reduction project, a project whose purpose focuses on mitigating an environmental impact by reducing sulphur dioxide and other emissions;
- "Shareholders" means the holders of the Common Shares of the Corporation;
- "S&P" means Standard & Poor's;
- "Syncrude" means, collectively, the Syncrude Joint Venture and the Syncrude Project;
- "Syncrude Bitumen Royalty Option Agreement" means the Syncrude Bitumen Royalty Option Agreement dated November 18, 2008 between Her Majesty the Queen in Right of Alberta and the Syncrude Participants;
- "Syncrude Joint Venture" means the joint venture formed for the purpose of governing the Syncrude Project;
- "Syncrude Participants" or "Participants" means COSP (36.74 per cent), Imperial Oil (25 per cent), Suncor Energy Ventures Partnership (12 per cent), Sinopec Oil Sands Partnership (9.03 per cent), Nexen Oil Sands Partnership (7.23 per cent), Mocal Energy Limited (5 per cent) and Murphy Oil Company Ltd. (5 per cent), as the corporations or partnerships that own the undivided interests in the Syncrude Project and their respective successors and assigns in interest from time to time;
- "Syncrude Plant" means all of the plant and facilities owned by the Syncrude Participants and operated by SCL located at Mildred Lake and Aurora, approximately 40 kilometres north of Fort McMurray, Alberta, where upgrading of bitumen occurs along with the plants and facilities owned by the Syncrude Participants and operated by SCL located at the Aurora site approximately 35 kilometres north of Mildred Lake;
- "Syncrude Project" means (a) the scheme for recovery of oil sands, crude bitumen or products derived therefrom originally approved in Approval No. 1920 and currently approved in Approval Nos. 8573 and 10781, all as issued by the ERCB or the AEUB or their predecessors, as such scheme may be amended or superseded from time to time, (b) all property now owned or hereafter acquired or developed by the owners participating from time to time in such scheme or by SCL on their behalf in connection with such scheme, (c) the oil sands leases related to such scheme, and (d) any other scheme or schemes implemented for the purpose of recovering oil sands, crude bitumen or products derived from those oil sands leases related to

such scheme or schemes and all property acquired or developed in connection with such scheme or schemes;

"Syncrude Royalty Amending Agreement" means the Syncrude Royalty Amending Agreement entered into in December 2013 and made effective January 1, 2009 between Her Majesty the Queen in Right of Alberta and the Syncrude Participants which replaced the Syncrude Royalty Amending Agreement dated November 18, 2008 between Her Majesty the Queen in Right of Alberta and the Syncrude Participants;

"synthetic crude oil" means the crude oil produced by the Alberta oil sands industry, including SCO;

"TMF" means the Tailings Management Framework being developed by AESRD;

"total volume to bitumen in place (TV:BIP)" means the ratio of total ore plus overburden volume to total bitumen in place;

"TSX" means the Toronto Stock Exchange;

"upgrading" means the conversion of heavy bitumen into a lighter crude oil by increasing the hydrogen to carbon ratio, either through the removal of carbon (coking) or the addition of hydrogen (hydroprocessing); and

"WTI" means West Texas Intermediate.

UNITS

API A measure of specific gravity

Bbl Barrel

bbls/d or bpd Barrels per day

gj or GJ Gigajoule MW Megawatt

Tcf Trillion cubic feet equivalent of natural gas

Notes:

Unless otherwise specified:

- (1) all information is as at December 31, 2014; and
- (2) all dollar amounts are expressed in Canadian dollars, all references to "dollars" or "\$" are to Canadian dollars and all references to "\$U.S." are to United States dollars.

ADDITIONAL GAAP FINANCIAL MEASURES

In this AIF, we refer to cash flow from operations and total capitalization, which are additional GAAP financial measures that do not have any standardized meaning as prescribed by GAAP. For more information on additional GAAP financial measures please refer to our MD&A, which is available on SEDAR at www.sedar.com. The discussion of additional GAAP financial measures contained in the MD&A is incorporated by reference into this AIF.

FORWARD-LOOKING INFORMATION ADVISORY

In the interest of providing Shareholders and potential investors of Canadian Oil Sands with information regarding Canadian Oil Sands, including the Corporation's assessment of Canadian Oil Sands' future plans and operations, certain statements throughout this AIF contain "forward-looking statements" under applicable securities laws. Forward-looking statements are typically identified by words such as "anticipate", "expect", "believe", "plan", "intend" or similar words suggesting future outcomes.

Forward-looking statements contained in this AIF include, but are not limited to statements with respect to: the estimated value and amount of reserves and resources recoverable and the time frame to recover such reserves and resources; the estimated cost, completion percentage and target completion date for the centrifuge plant at the Mildred Lake mine; the expectation that the relocated mine trains at Aurora North and the replaced mine trains at Mildred Lake will be in operation in their new locations until each mine is fully depleted, as well as support new ore production from the MLX Project if approved; the belief that centrifuge technology is an effective solution for meeting Syncrude's requirements of its plan submitted under Directive 074; the belief that the MLX Project should extend the life of mining operations at the Mildred Lake mine by about a decade; the expectations regarding the timing of construction and spending for the MLX Project; the expectations regarding the timeframe for commercial production from the MLX Project; the belief that the MLX Project should enable Syncrude to access a large bitumen source at a cost that is expected to be significantly lower than the cost of a new mine; the estimated cost for the MLX Project as per Syncrude's AER submission; the estimated amount of spending for the Syncrude major projects in 2015; the timing of the Aurora South development; the views on the future reserve and resource classifications of Aurora South and the MLX Project; the Corporation's 2015 budget assumption of 103 million barrels (37.8 million barrels net to Canadian Oil Sands); the 2015 Syncrude production range of 95 to 110 million barrels (35 to 40 million barrels net to the Corporation); the expected realized selling price, which includes the anticipated differential to WTI crude oil, to be received for SCO; the cost savings and efficiencies from wet crushing technology; the belief that SCL will remain non-unionized; the anticipated impact that certain factors such as natural gas and oil prices, foreign exchange rates and operating expenses have on the Corporation's cash flow from operations; the energy consumption levels for 2015 and beyond; the expectations regarding refining demand for SCO; the expectations regarding where SCO will be consumed in the future; the expectations regarding pipeline apportionment and pipeline capacity; the factors that may impact the realized selling price that Canadian Oil Sands receives for SCO; the level of natural gas consumption; the expected impact of any announced or future environmental or GHG laws or regulations; Crown royalties payable in the future; all expectations regarding dividends and the establishment of future dividend levels with the intent of absorbing short-term market volatility over several quarters; all expectations regarding taxes payable in the future; the expected benefits of the MSA; Syncrude's estimated compliance costs for the Specified Gas Emitters Regulation in 2015; Canadian Oil Sands' estimated reclamation spending in 2015; the estimated potential 2015 cost reductions in operating and development expenses and capital expenditures identified through Syncrude's cost review and the belief that such cost reductions will not affect safety or environmental performance or production or reliability initiatives; the belief that the TMF will be finalized in 2015; and the belief that with the substantial completion of the centrifuge plant at the Mildred Lake mine, the financing and execution risk of Syncrude's capital program is expected to decline for the next several years.

You are cautioned not to place undue reliance on forward-looking statements, as there can be no assurance that the plans, intentions or expectations upon which they are based will occur. By their nature, forward-looking statements involve numerous assumptions, known and unknown risks and uncertainties, both general and specific that contribute to the possibility that the predictions, estimates, forecasts, projections and other forward-looking statements will not occur. Although Canadian Oil Sands believes that the assumptions and expectations represented by such forward-looking statements are reasonable and

reflect the current views of Canadian Oil Sands with respect to future events, there can be no assurance that such assumptions and expectations will prove to be correct.

The factors or assumptions on which the forward-looking information is based include, but are not limited to: the assumptions outlined in the Corporation's guidance document as posted on the Corporation's website at www.cdnoilsands.com from time to time, including without limitation, the assumptions as to production, operating expenses and oil prices; the successful and timely implementation of capital projects; Syncrude's major project spending plans; the ability to obtain regulatory and Syncrude Joint Venture owner approval; our ability to either generate sufficient cash flow from operations to meet our current and future obligations or obtain external sources of debt and equity capital; the continuation of assumed tax, royalty and regulatory regimes and the accuracy of the estimates of our reserves and resources volumes.

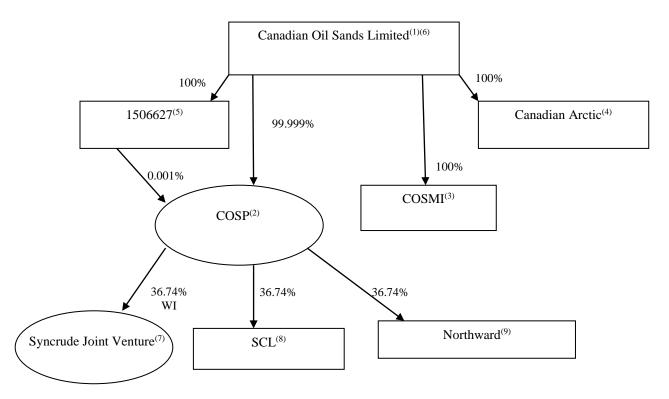
Some of the risks and other factors which could cause actual results or events to differ materially from current expectations expressed in the forward-looking statements contained in this AIF include, but are not limited to: volatility of crude oil prices; volatility of the SCO to WTI differential; the impact that pipeline capacity and apportionment and refinery demand have on prices for SCO and our ability to deliver SCO; the impacts of regulatory changes especially those which relate to royalties, taxation, tailings, water and the environment; the impact of new technologies on the cost of oil sands mining; the impacts of rising costs associated with tailings and water management; the inability of Syncrude to obtain required consents, permits or approvals, including without limitation, the inability of Syncrude to obtain approval to return water from its operations; the impact of Syncrude being unable to meet the conditions of its approval for its tailings management plan under Directive 074; various events which could disrupt operations including fires, equipment failures and severe weather; unsuccessful or untimely implementation of capital or maintenance projects; the impact of technology on operations and processes and how new complex technology may not perform as expected; the obtaining of required owner approvals from the Syncrude Participants for expansions, operational issues and contractual issues; labour turnover and shortages and the productivity achieved from labour in the Fort McMurray area; uncertainty of estimates with respect to reserves and resources; the supply and demand metrics for oil and natural gas; the variances of stock market activities generally; currency and interest rate fluctuations; volatility of natural gas prices; Canadian Oil Sands' ability to either generate sufficient cash flow from operations to meet our current and future obligations or obtain external sources of debt and equity capital; the inability of the Corporation to continue to meet the listing requirements of the TSX; general economic, business and market conditions and such other risks and uncertainties described in this AIF and in the reports and filings made with securities regulatory authorities from time to time by the Corporation which are available on the Corporation's profile on SEDAR at www.sedar.com and on the Corporation's website at www.cdnoilsands.com.

You are cautioned that the foregoing list of important factors is not exhaustive. Furthermore, the forward-looking statements contained in this AIF are made as of the date of this AIF and unless required by law, Canadian Oil Sands does not undertake any obligation to update publicly or to revise any of the included forward-looking statements, whether as a result of new information, future events or otherwise. The forward-looking statements contained in this AIF are expressly qualified by this cautionary statement.

ORGANIZATIONAL STRUCTURE

Canadian Oil Sands Structure

The following diagram sets forth the current organizational structure of Canadian Oil Sands:



Notes:

- (1) The Corporation is a publicly traded entity whose Common Shares are listed for trading on the TSX under the symbol "COS". The Corporation is a corporation amalgamated under the ABCA.
- (2) COSP carries on the crude oil marketing function in Canada and directly owns the working interest in Syncrude. The Corporation is the managing partner of COSP.
- (3) COSMI carries on the crude oil marketing function relating to the United States.
- (4) Canadian Arctic holds certain Arctic natural gas interests in Canada.
- (5) 1506627 is a partner of COSP.
- (6) The registered and head office of the Corporation is located at 2000 First Canadian Centre, 350 7th Avenue S.W., Calgary, Alberta T2P 3N9
- (7) The joint venture formed by the Syncrude Participants for the purpose of governing the Syncrude Project.
- (8) The operator of the Syncrude Project, which is owned by the Syncrude Participants in the same proportions as their interest in the Syncrude Joint Venture.
- (9) The corporation formed to provide housing for certain SCL employees, which corporation is owned by the Syncrude Participants in the same proportions as their interest in the Syncrude Joint Venture.

Intercorporate Relationships

The following table provides the name, the percentage of voting securities beneficially owned, or controlled or directed, directly or indirectly and the jurisdiction of incorporation, continuance or formation of the Corporation's material subsidiary and partnership as at February 24, 2015.

	Percentage of Voting Securities	Jurisdiction of Incorporation/ Formation	
$COSP^{(1)}$	100%	Alberta	
COSMI ⁽²⁾	100%	Alberta	

Notes:

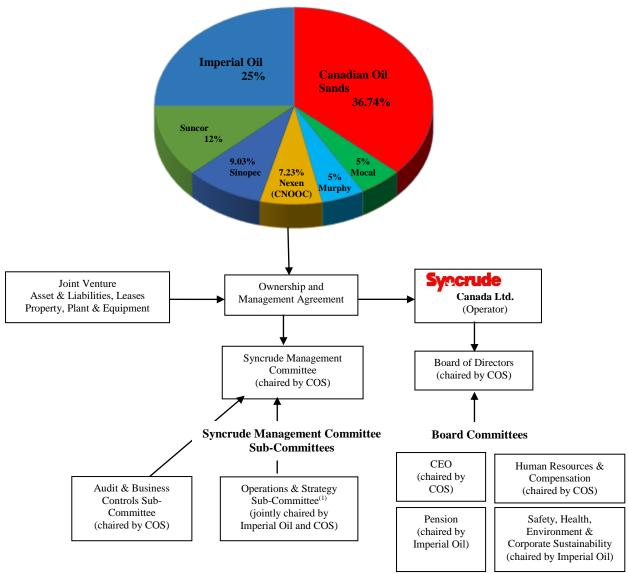
- (1) The total assets of COSP constituted more than 10 per cent of the consolidated assets of the Corporation at December 31, 2014 and the total revenues of COSP constituted more than 10 per cent of the consolidated revenues of the Corporation for the year-ended December 31, 2014.
- (2) The total assets of COSMI were less than 10 per cent of the consolidated assets of the Corporation at December 31, 2014 but the total revenues of COSMI constituted more than 10 per cent of the consolidated revenues of the Corporation for the year-ended December 31, 2014.

GENERAL DEVELOPMENT OF THE BUSINESS

Overview

We are the only public investment vehicle that provides a non-diversified ownership interest in Syncrude, a large oil sands mining project. Syncrude is located near Fort McMurray, Alberta, Canada and operates oil sands mines, bitumen extraction plants, an upgrading complex and utilities plants that collectively produce a single high quality, light, sweet synthetic crude oil blend, referred to as "Syncrude Sweet Premium", which has an average gravity of about 32° API, low sulphur content of less than 0.2 per cent, a diesel cetane number of approximately 40 and a jet fuel smoke point of approximately 19 millimeters. We use the term "SCO" to refer to Syncrude's production and sales volumes. The Corporation's business is its indirect ownership of Syncrude and the marketing and sales of SCO derived from such ownership, as well as other products related to such Syncrude interest.

The Syncrude Joint Venture is owned as various undivided interests by the Syncrude Participants and has produced SCO since 1978. The assets of the Syncrude Joint Venture are operated and managed by SCL, which is owned by the Syncrude Participants in the same proportions as their interest in the Syncrude Joint Venture. SCL is a single purpose company that employs the SCL workforce and holds its retirement plans but has no significant tangible or capital assets. The Syncrude Management Committee governs the Syncrude Joint Venture and each Syncrude Participant nominates a representative to the committee, which is charged with making significant decisions and setting the strategic direction for the operation of the Syncrude Joint Venture.



Note:

(1) The Operations Sub-Committee and the Growth Development Planning and Major Projects Sub-Committee were combined to form this Committee in February 2015

Canadian Oil Sands Three Year History

Significant developments that have affected Canadian Oil Sands' business in the last three years include the following:

Major Projects

In 2011 and 2012 Canadian Oil Sands and the other Syncrude Participants authorized and
approved four major capital projects at Syncrude relating to mine train relocations/replacements
and tailings management initiatives. Three of these major projects have been completed under
budget with the fourth project anticipated to be completed in 2015. Please see pages 12 to 13 of
this AIF for a description of these major projects.

Senior Notes

• On March 29, 2012, the Corporation issued U.S.\$400 million of 4.5 per cent and U.S.\$300 million of 6.0 per cent unsecured Senior Notes (collectively, the "2012 Senior Notes") under a private offering memorandum in the United States and Canada. The Corporation used the net proceeds from the offering to repay the principal amount of its U.S.\$300 million 5.8 per cent Senior Notes which matured on August 15, 2013, to fund major capital projects and for general corporate purposes.

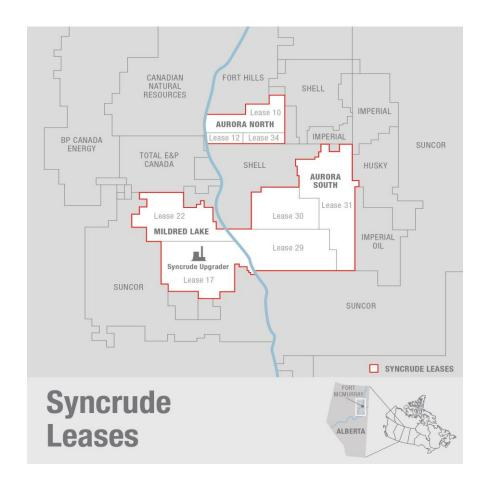
Shelf Prospectus

• On September 19, 2013, the Corporation filed a short form base shelf prospectus (the "Base Shelf Prospectus") qualifying an aggregate amount of up to \$2.5 billion of Common Shares, preferred shares, debt securities, warrants, subscription receipts or units. On September 24, 2013, the Corporation filed a prospectus supplement (the "Prospectus Supplement") to the Base Shelf Prospectus for up to \$2.5 billion in unsecured medium term notes (the "2013 Medium Term Notes"). No securities have been issued to date under either the Base Shelf Prospectus or the Prospectus Supplement.

Syncrude Overview

Syncrude produces SCO from the Athabasca oil sands deposits by surface mining the oil sands, extracting the bitumen from the sands, upgrading the recovered bitumen into lighter oil fractions and combining those component fractions into a single SCO product. Bitumen, in its raw state, is a thick crude oil that requires diluent and/or upgrading in order to make it transportable by pipeline and more useable to refineries across Canada and the United States. All of Syncrude's production is upgraded.

The Athabasca oil sands deposits are vast and the Syncrude leases contained in such deposits are illustrated in the following lease map. The reserves and resources estimates on pages 37 to 46 of this AIF are all considered to be recoverable through surface mining, meaning that the layers of oil sands are found beneath a relatively shallow overburden layer.



Note:

(1) The Mildred Lake mine is adjacent to the upgrading complex and includes the North mine and the Base mine. The Base mine reserves have been depleted. Current Mildred Lake mine operations are located in the North mine.

Syncrude and other developers of the Athabasca oil sands have pioneered various technologies to mine the oil sands, extract the bitumen and upgrade the bitumen into synthetic crude oil. Syncrude engineers and scientists continue to focus on technologies to improve the energy efficiency of the various processes, to improve bitumen extraction recovery and upgrading yield, to lessen the environmental impact of the various steps in the process and to accelerate the reclamation of disturbed areas. Some examples of technological advancement include: low energy extraction, which reduces the amount of energy and emissions required to recover each barrel of bitumen; slurry hydrotransport, which is a process that uses pumping of an oil sands/water mixture rather than conveying solids with a view to reducing maintenance and operating expenses in the material handling area; and froth pumping, which is a way of pumping bitumen slurried with water rather than with hydrocarbon-based diluents, once again intended to reduce capital, energy and operating expenses. The Mildred Lake mine train replacements were designed to incorporate wet crushing technologies, which are intended to improve bitumen recovery rates and lower maintenance requirements. The tailings centrifuge plant at the Mildred Lake mine will use mechanical energy to speed up the separation of water and fluid fine tailings, releasing water for reuse and producing a trafficable deposit that can be placed in a designated disposal area to create a dry landscape.

Syncrude Three Year History

Significant developments/investments that have affected the business and operations of Syncrude in the last three years include the following:

Major Mine Train and Tailings Management Projects

Aurora North Mine Train Relocations

In 2013, the relocation of two Aurora North mine trains was completed ahead of schedule and under budget at a total cost of approximately \$0.8 billion to Syncrude (approximately \$0.3 billion to the Corporation):

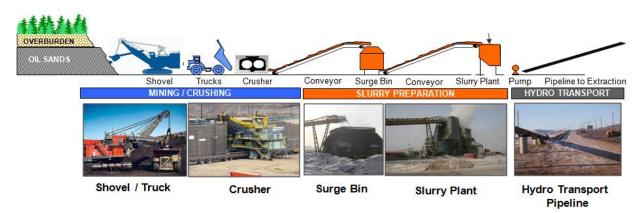
- The three mine trains at Syncrude's Aurora North mine site were designed to be relocated as required and, this project was less capital intensive than the construction of new mine trains at the Mildred Lake mine.
- The relocations were necessary to support mine development plans and for the placement of consolidated tailings in pit. The two relocated mine trains are expected to be in operation in their new locations until the Aurora North mine is fully depleted.

Mildred Lake Mine Train Replacements

In 2014, the Mildred Lake mine train replacements were completed under budget at a total cost of approximately \$3.8 billion to Syncrude (approximately \$1.4 billion to the Corporation):

- At Syncrude's Mildred Lake mine site two new mine trains were constructed at a new location. The construction of the new mine trains incorporated Syncrude's wet crushing technology, which is intended to improve bitumen recovery and lower maintenance requirements.
- The replacements were necessary to support mine development plans and for the placement of consolidated tailings in pit. The two new mine trains are expected to be in operation until the Mildred Lake mine and, if approved, the MLX Project, are depleted.

Mine Train



Aurora North Tailings Management

In 2013, the Aurora North tailings management project was completed ahead of schedule and under budget at a total cost of approximately \$0.75 billion to Syncrude (approximately \$0.3 billion to the Corporation).

The Aurora North tailings management project involved the construction of a composite tails plant at Syncrude's Aurora North mine. A similar plant is operational at the Mildred Lake mine. This

project is one component of Syncrude's government-regulated tailings plan submitted under Directive 074. A composite tails plant mixes fluid fine tailings with gypsum and coarse tailings sand to transform the fluid fine tailings into solid material suitable for reclamation.

Tailings Centrifuge Plant

In 2014, Syncrude achieved an estimated 97% completion (based on hours spent as a percentage of total forecasted hours to project completion) on the centrifuge plant at the Mildred Lake mine:

- Syncrude is constructing a centrifuge plant as part of its government-regulated Directive 074 tailings plan. Centrifuge technology produces a soft, clay-rich soil that can be used in Syncrude's reclamation efforts.
- The total cost of the centrifuge plant is estimated to be \$1.9 billion (+2%/-5%) to Syncrude (\$0.7 billion (+2%/-5%)) to the Corporation). The centrifuge plant is expected to be complete in 2015.

Proposed Mildred Lake Mine Extension Project

On October 1, 2012, Canadian Oil Sands announced that Syncrude would embark upon the MLX Project:

- The MLX Project will leverage current investments in the Mildred Lake mine train replacements, and will be integrated with existing infrastructure to access nearby bitumen deposits on Syncrude leases. The project is expected to enable Syncrude to access a large bitumen source at a cost that is expected to be significantly lower than the cost of a new mine. The proposed project should extend the life of mining operations at Mildred Lake by about a decade.
- The regulatory application for the MLX Project was submitted in December 2014.
- Pending regulatory and Syncrude Participant approval, construction and spending is estimated to commence late this decade.

SER Project

The SER project commenced operations in 2013 and was completed at a total cost of approximately \$1.6 billion to Syncrude (approximately \$0.6 billion to the Corporation). It has contributed to a significant reduction in sulphur dioxide emissions and particulate matter emissions.

Business Developments in 2015

Developments that are expected to affect the business and operations of the Corporation and Syncrude in 2015 include the following:

- Canadian Oil Sands expects that Syncrude will complete the construction of the centrifuge plant
 at the Mildred Lake mine. With the substantial completion of this major Syncrude project, the
 financing and execution risk of Syncrude's capital program is expected to decline for the next
 several years.
- In 2014, Syncrude formed a Cost Analysis and Strategy Taskforce to identify more efficient and effective ways to conduct its business. The aim is to optimize the cost structure at Syncrude and improve profitability. Efforts under the taskforce intensified with the substantial decline in crude oil prices over the fourth quarter of 2014. As a result of this work, we are estimating reductions in operating, development and capital expenditures in 2015. The cost savings represent

efficiencies in work scope, deferrals of discretionary projects, and workforce initiatives. Syncrude does not anticipate these reductions to have an impact on health and safety, production or reliability initiatives. As a long-term initiative, the taskforce will continue to explore further opportunities to establish a sustainable, lower-cost structure at Syncrude.

NARRATIVE DESCRIPTION OF THE BUSINESS

Syncrude

Syncrude commenced production in 1978. Its proved plus probable reserves provide a secure, long term source of SCO production.

Syncrude is a large and complex operation comprising mines, extraction facilities and upgrading and utilities plants, which could be considered similar in nature to oil refineries. Currently, with no capacity growth projects under construction, Canadian Oil Sands and the other Syncrude Participants have directed SCL to focus on safety, reliability and cost reduction initiatives as well as the successful completion and start-up of the centrifuge pant at the Mildred Lake mine. The ongoing maturation of operating systems and procedures remains a key component of meeting these goals.

Syncrude recognized that it needed to achieve a lower cost structure for the long-term success of the business. The Syncrude Cost Analysis and Strategy Taskforce was formed in 2014 to identify cost-reduction and cost-efficiency opportunities throughout the organization. Lowering costs is tied to the priority of achieving better reliability and higher production in order to improve profitability.

As a large, integrated facility, production volumes reflect the capacity of the facility and the reliability of Syncrude's operations. Production levels are a critical success factor for Syncrude because a large portion of the operating costs do not vary with production. The aim is to maximize throughput and utilization of the various operating units in a safe and sustainable manner in order to increase production volumes and reduce per-barrel costs, thereby enhancing the economics.

While regular maintenance of operating units is required, unplanned outages of units can occur, and these outages usually result in additional maintenance or repair costs and reduced production volumes, ultimately impacting revenues and operating expenses. Additional procedures are performed during the colder winter season in Northern Alberta to reduce the risk of time delays and operational issues due to cold weather conditions.

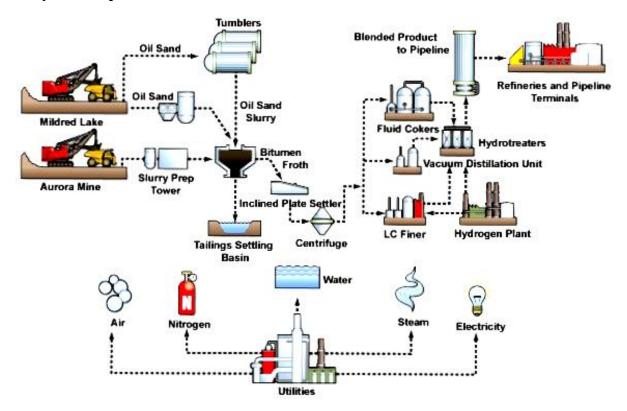
Management Services Agreement

Pursuant to the MSA, Imperial Oil, with the support of ExxonMobil, has implemented systems in several areas including: safety, health, maintenance, reliability, energy management, procurement, environmental performance and project management with the goal of delivering sustainable improvement in Syncrude's operating performance and project execution.

The MSA became effective November 1, 2006 and was further amended and restated as of May 1, 2007. The MSA has an initial term of 10 years with automatic five year renewal provisions unless terminated by either SCL or Imperial Oil. Each of SCL and Imperial Oil has the option to terminate the MSA on 24 months' notice for any reason. Canadian Oil Sands pays its pro-rata share of the annual fixed service fees under the MSA equivalent to about \$17 million (\$47 million gross to SCL), plus its share of the direct costs that Imperial Oil incurs in providing the services. Following the initial ten year term, the annual fixed service fees drop to \$12 million (\$33 million gross to SCL). In years four (2010) through ten (2016), performance fee incentives similar in magnitude to the fixed fees apply if certain production and cost targets are achieved. No performance fees have been earned to date as the targets have not been achieved. Other than as disclosed herein, the MSA does not change the existing Ownership and

Management Agreement between SCL and the Syncrude Participants. SCL remains the operator and employer of Syncrude's personnel. Ownership in the Syncrude Joint Venture remains unchanged, as does the proportionate ownership in SCL.

The Syncrude Operations



Mining

Syncrude currently mines oil sands from two mines: the Mildred Lake mine and the Aurora North mine, located 35 kilometres northeast of the Mildred Lake site. The current mining operations utilize very large shovel excavators and mining haul trucks. This technology is known as "truck and shovel" mining. The large shovels can excavate 100 tonnes per bucket load and the large haul trucks can carry up to 400 tonnes of material from the mine face to the dumping location. In addition to Syncrude's fleet, Syncrude employs contractors to increase operational flexibility and material movements as the circumstances dictate.

The Mildred Lake mine contributed approximately 43 per cent of the total bitumen produced from Syncrude in 2014 (2013 – approximately 46 per cent). The Aurora North mine contributed approximately 57 per cent of the total bitumen produced from Syncrude in 2014 (2013 – approximately 54 per cent).

Mining operations not only involve oil sands excavation and delivery to extraction operations but also include overburden removal. Overburden is the rock, sand and clay material found above the oil sands bearing layer in the Athabasca oil sands formations. It must be removed in order to expose the oil sands bearing layers for mining. In 2014, the total volume of overburden mined was approximately 289 million tonnes compared to 221 million tonnes in 2013 and 235 million tonnes in 2012.

Before any mining project begins, oil sands operators must develop and receive approval for closure plans that outline how mined areas will be reclaimed. The reclamation process begins after mining areas have been returned to a trafficable land form, at or near design grade, unless the intent is to

construct wetlands and aquatic features which do not require trafficable substrate. As such, reclamation includes the costs of:

- Treatment of fluid fine tailings inventories remaining after reserves are depleted and mining operations cease;
- Reclamation material handling/placement once the general shape of the land has been formed, reclamation material can be placed. This material is comprised of muskeg peat and organic matter which contains seeds and roots of plants;
- Landscape planning and design to allow for appropriate vegetation patterns and faster reclamation as well as appropriate drainage;
- Re-vegetation and re-forestation once the reclamation material has been placed, re-vegetation and re-forestation can begin. This includes levelling (to smooth the surface), contouring, seeding, and harrowing (to cover the seed which provides optimal conditions for germination);
- Ongoing monitoring the soil is tested for various chemical and physical properties, and tree and shrub growth and health are monitored; and
- Decommissioning of utilities plants, bitumen extraction plants and the upgrading complex.

Alberta government certification takes many years from the time that reclamation activities are complete. Currently, final reclamation certificates are only issued when long-term monitoring demonstrates the reclaimed land meets the objectives of equivalent vegetation maturity and land capability. In 2008 Syncrude was the first in the oil sands industry to receive certification for oil sands mining land that had been reclaimed. See the discussion regarding reclamation under "Environmental Regulation and Protection" on page 22 of this AIF.

Extraction

Extraction is the process of separating bitumen from sand.

The ore from the supplemental mining system at the Mildred Lake mine is delivered to the Mildred Lake extraction facilities by conveyor and is then mixed with steam, hot water and caustic soda to produce slurry at a temperature of approximately 80°C. This mixing process occurs in large horizontal rotating tumblers that condition the mixture for separation. This slurry is discharged from the tumblers onto vibrating screens to remove large rocks and lumps of clay prior to entering the primary separation vessel, where the floated bitumen is recovered.

The rest of the ore at the Mildred Lake mine is crushed in a double roll crusher, and conveyed to a slurry preparation facility where it is mixed with warm water and caustic soda to produce a slurry at a temperature of approximately 50°C. The use of warm water in this process as opposed to hot water has led to decreases in energy consumption in this part of the operations. The resulting slurry is screened, and the oversized material is rejected. The slurry is further conditioned as it is transported to the Mildred Lake extraction plant via a hydrotransport pipeline where it enters the primary separation vessels.

At the Mildred Lake extraction plant, the slurry flows into primary separation vessels and further separation takes place. The resulting froth is then mixed with the froth from the Aurora North mine and diluted with naphtha prior to further processing. A final stage of separation removes substantially all of the remaining water and clay fines, leaving bitumen as the feedstock for the upgrader.

The extraction process at the Aurora North mine is similar to the Mildred Lake mine, with a few exceptions. After the ore is crushed in the double roll crusher, it is conveyed to a mixbox where it is mixed with water to produce a slurry with a temperature of approximately 35°C. Rather than shipping the oil sands slurry to the Mildred Lake extraction plant, the slurry is transported via a hydrotransport pipeline to one of two primary separation vessels located at the Aurora North mine (approximately three to five kilometres from the active mining area). Here, the sand settles to the bottom of the vessel and is transferred to the Aurora North mine's tailings pond. The froth rises in the primary separation vessels, is recovered and is then delivered by a pipeline to Mildred Lake for further processing.

One of the key performance metrics associated with the extraction operation is known as "recovery". Recovery measures the volume of bitumen recovered from the oil sand as a per cent of the bitumen that was originally contained in the oil sand processed in the extraction plants. In 2014, this recovery factor was approximately 91 per cent (2013 – approximately 91 per cent). The recovery factors are dependent upon operational reliability, ore quality and the extraction process utilized. The more reliable the operations, the higher the recovery rate tends to be.

The material remaining after the bitumen is extracted from the oil sands is known as tailings and consists of water, sand, fine clay particles and some residual hydrocarbons. This material is sent to a tailings settling basin (commonly referred to as tailings ponds) where the solids settle to the bottom and the clarified water is recycled for re-use in the extraction process. Coarse solids settle rapidly, but fluid fine tailings can remain in suspension without treatment. The treatment of fluid fine tailings is the subject of considerable research and development activity to identify the most cost effective and environmentally responsible disposal method. Tailings ponds are an integral part of operating the facilities and allow for the recycling of water in the operations.

Syncrude's tailings plan submission regulated by Directive 074 employs composite tailings technology, centrifuge technology and water capping technology. A composite tails technology that mixes fluid fine tailings with gypsum and coarse tailings sand to transform the fluid fine tailings into solid material suitable for reclamation began application at the Mildred Lake site during 2000. Centrifuging fluid fine tails uses mechanical energy and polymer addition to speed up the separation of water and fines releasing water for reuse and producing a trafficable deposit that can be placed in a designated disposal area creating a dry landscape. Syncrude is continuing to develop its tailings centrifuge technology with a commercial scale plant constructed in 2012 and the full scale centrifuge plant expected to be complete in 2015. Water capping technology places fluid fine tails in a pit which is capped with fresh water. Natural microorganisms work to detoxify the process affected water and research indicates that aquatic life returns to the capped lakes in a few years. Syncrude has tested this technology in pilot ponds for over a decade. Tailings treatment activities support ongoing operations by providing water for re-use in the extraction process. As such, the costs of treating tailings while mining activities are ongoing are considered operating expenses of Canadian Oil Sands. The costs of treating tailings inventories remaining after reserves are depleted and mining operations cease are considered reclamation costs.

Upgrading

Upgrading is the process by which the bitumen is converted into SCO. The first step in upgrading is the removal of the diluent naphtha which was added in the extraction plant. This naphtha is recycled to the froth treatment plant for re-use. Next, the bitumen is fed through a vacuum distillation unit in which lighter fractions of hydrocarbons are removed for further processing, as discussed below. The heavier bitumen components are processed in three fluid cokers and one LC finer. While these two forms of upgrading bitumen are somewhat different, they have the same intended purpose, namely to break down the heavier hydrocarbon components into lighter components. The lighter hydrocarbons separated in the vacuum distillation unit are "by-passed" around the cokers and the LC finer because they are already of sufficient quality to be processed directly in secondary upgrading process units. The vacuum distillation unit capacity is about 285,000 bbls/d.

Fluid coking involves the thermal cracking of bitumen molecules into lighter components. The by-products of this process include petroleum coke, carbon monoxide ("CO") gas and off gas. CO gas is used as fuel in CO boilers to generate steam and power for the facility. Off gas is used as fuel in the upgrader. The residual coke produced in the coker is slurried into a dedicated area of the tailings pond. The two original fluid cokers have been expanded in capacity over the years and, in 2014, each had a nominal capacity rating of approximately 105,000 bbls/d of a 55/45 mix of bitumen and heavier vacuum topped bitumen feed. The third fluid coker has the same purpose as the original two cokers but is designed to process 95,000 bbls/d of 100 per cent vacuum topped bitumen.

The LC finer cracks bitumen molecules into lighter components via the addition of hydrogen in the presence of a catalyst. This unit does not convert all of the bitumen to light products. An unconverted residual stream also is produced and this stream is sent to the fluid cokers to supplement the feed to those units. In 2014, the LC finer unit had a nominal capacity rating of approximately 50,000 bbls/d of a 60/40 mix of bitumen and vacuum topped bitumen feed.

One of the key performance metrics associated with the upgrading operation is referred to as "yield". Yield measures the volume of upgraded products produced per volumetric measure of bitumen feedstock. In 2014, the upgrading yield was approximately 85 per cent, compared to 85 per cent in 2013. The more reliable the operations, the higher the yield tends to be.

The lighter hydrocarbon components produced by the three fluid cokers, the LC finer, and those removed in the vacuum distillation unit are then sent to hydroprocessing units for further processing. Hydrotreating primarily involves the removal of sulphur and nitrogen compounds via the addition of hydrogen. The hydrotreated components are then blended together into SCO. SCO contains no asphalt residuum and is low in sulphur, providing an attractive feedstock to refineries.

SCO production in 2014 totalled 94.2 million barrels compared with 97.5 million barrels in 2013. Production volumes in 2014 were impacted by unplanned outages on Coker 8-1, sulphur processing units and a sour water treatment plant. Production volumes in 2013 reflect delays completing turnarounds on the Coker 8-1, LC Finer and secondary upgrading units and unplanned outages in extraction units.

Utilities and Offsites

The utilities plants produce steam, electricity, air and water for the mining, extraction and upgrading plants. These commodities are often generated from fuels and heat produced as by-products in the major operating areas or from purchased energy sources such as natural gas, diesel or electricity. Production of bitumen and SCO is dependent on the availability of commodities such as water, steam and electricity. The production of bitumen and/or SCO can be restricted due to a shortage of such commodities.

Syncrude operates utility plants located both at the Mildred Lake and Aurora North sites. Energy systems are highly integrated at the Mildred Lake site, taking advantage of the heat generated in the upgraders and moving that energy to the energy-consuming plants in mining and extraction. The Aurora North mine relies mainly on purchased natural gas for its energy needs, as process heat from the upgrader is unavailable due to the mine's distance from the Mildred Lake plant.

One of the key operating cost metrics associated with the Syncrude operation is purchased energy consumed per barrel of SCO. In 2014, the purchased energy intensity (comprised primarily of natural gas and diesel purchased to support production) was 1.47 GJs per barrel compared to 2013 which was 1.38 GJs per barrel. Purchased energy costs increased to \$4.08 per GJ in 2014 compared to \$2.92 per GJ in 2013.

Natural gas, used by Syncrude to fuel operating plants and as feedstock in the production of hydrogen, is transported to Syncrude by an external third party pipeline. The gas is purchased from producers under various supply contracts to manage Syncrude's requirements.

Off-sites are generally referred to as those facilities required to support the operation of the main processing plants. These facilities include product storage tank farms, waste water collection and handling systems and flares.

Syncrude operates a utility plant at its Mildred Lake site using refinery off gas, produced from the upgrading operation, augmented with natural gas. When operationally and economically desirable, Syncrude purchases power from, or sells power to, the Alberta electric power grid. Syncrude also owns two 80-Megawatt gas turbine power plants at the Aurora North mine site that provide electrical and thermal energy for the Aurora North mine operations. These plants are connected with the Mildred Lake facilities. The Aurora Thermal Block ("ATB") consists of two hot water generators. The ATB facilities provide hot water generating capacity at Aurora North and allow the extraction process to operate at the required 35°C temperature.

Marketing

Each Syncrude Participant is responsible for marketing its own share of SCO and associated by-products, such as sulphur. COSP takes title to its SCO at Syncrude's plant gate. It is then transported by a pipeline dedicated for use by the Syncrude Participants to Edmonton where SCO volumes are sold or arrangements are made for storage or further transportation to markets in Canada and the United States. There are three refineries in or near Edmonton that combined consume approximately 425,000 barrels per day of crude oil including between 190,000 to 240,000 barrels per day of various synthetic crude oils such as SCO and there are approximately 150 refineries in Canada and the United States in total. Canadian Oil Sands has storage capacity in the Edmonton area to facilitate its marketing arrangements.

SCO sales contracts are typically negotiated directly with refiners throughout Canada and the United States but Canadian Oil Sands also contracts with marketing and trading companies and other producers. Typical contract terms are based on 30, 60 or 90 day arrangements which continue unless terminated but are occasionally made for longer terms. SCO is usually priced each month on the basis of Canadian and United States market prices, which reflect the market balance between supply and demand for crude oil, transportation costs, market access, available pipeline and rail capacity and refined product values. Sales of SCO represented 90 per cent of our total consolidated sales in 2014 (2013 – 90 per cent). The balance of Canadian Oil Sands sales is primarily comprised of sales of other crude oil, which the Corporation purchases from third parties to facilitate certain transportation arrangements or to fulfill sales commitments with customers when there are shortfalls in estimated Syncrude production. Sulphur is removed as part of the upgrading process and is either sold or stockpiled on blocks at Syncrude's Mildred Lake plant site.

Production volumes of synthetic crude oil and other crude oil from Canada and the United States have risen in recent years. This increase in crude oil supply in the North American market has required Canadian Oil Sands to sell its production to a broader group of refineries and customers some of which are located farther away than the refineries to which Canadian Oil Sands had marketed to in the past. In addition, a number of refineries in the United States have modified their plants to process increased volumes of heavy oil, which is expected to reduce the overall refining demand for SCO.

Increasing crude oil supply has resulted in ongoing pipeline apportionment. Pipeline apportionment occurs when the demand for pipeline space exceeds the capacity of the pipeline, resulting in pipeline space being allocated among various pipeline customers. Rail shipments of crude oil has become a transportation option for apportioned volumes of crude oil. In addition, a number of pipeline projects to build new or expand and extend existing pipelines in order to increase crude oil delivery

capacity are currently planned, such as TransCanada's Keystone XL and Energy East pipeline projects, Kinder Morgan's Trans Mountain Pipeline Expansion Project and various Enbridge pipeline projects. However, approvals and permits are required for these projects and there is no guarantee that all of these pipeline projects will be built.

Crude oil prices are volatile, reflecting world events and world and regional supply and demand fundamentals. During the past two years, WTI monthly average prices have fluctuated from highs of U.S. \$107 per barrel to lows of U.S. \$47 per barrel. Synthetic crude oil is typically priced in the market based off of a differential to WTI and the SCO to WTI monthly average price differential has experienced volatility in the last several years. For example, Canadian Oil Sands' realized SCO to WTI monthly average price differential has ranged from an \$8 per barrel premium to a \$15 per barrel discount over the last two years. In addition, increasing Canadian and United States crude oil supply and logistical and export constraints have resulted in a negative differential between North American prices such as WTI and international prices such as European Brent. In 2013 WTI monthly prices traded at an average U.S. \$10.79 per barrel discount to European Brent prices. In 2014 this differential narrowed to U.S. \$6.51 discount with the start-up of additional pipeline capacity from Cushing, Oklahoma to the United States Gulf Coast region and as the United States Gulf Coast market developed clearing mechanisms for surplus crude oil.

Projected increases in North American crude oil supply coupled with declining or flat demand is expected to require us to market some SCO to a broader group of customers located farther away from our historical markets, including overseas markets. In this regard, Canadian Oil Sands is supportive of export crude oil pipeline projects generally and has provided direct support through shipping commitments as well as indirect support to certain pipeline projects to the Canadian West and East Coasts and the United States Gulf Coast to ensure that we can access markets for SCO in the future.

Competition

The Canadian and international petroleum industry is highly competitive in all aspects. Syncrude competes with other producers of crude oil. Please see the discussion regarding crude oil price risk under "Risk Factors" on page 27 of this AIF. The petroleum industry also competes with other industries in supplying energy, fuel and related products to consumers. A high level of activity and the remote location of most oil sands developments has resulted in shortages in the supply of skilled labour and certain materials. Certain skilled labour groups remain in short supply and our operations are impacted by labour shortages both on cost and scheduling aspects. We believe that the competition for labour and materials will continue to be a risk factor in the coming years. Please see the discussion regarding competition under "Risk Factors" on page 30 of this AIF.

Seasonal and Other Cyclical Factors

Quarterly variances in revenues, net income and cash flow from operations are caused mainly by fluctuations in crude oil prices, production and sales volumes and operating expenses. Net income also is impacted by non-cash foreign exchange gains and losses, caused mainly by fluctuations in foreign exchange rates on our U.S. dollar denominated debt, and by income tax changes. A large proportion of operating expenses are fixed and, as such, per-barrel operating expenses vary with production volumes.

While the supply/demand balance for synthetic crude oil affects selling prices, this balance is difficult to predict and has not displayed significant seasonality. Syncrude production levels may likewise not display seasonality patterns or trends. Syncrude maintenance and turnaround activities are typically scheduled to avoid the winter months. However, the timing of unit shutdowns cannot always be precisely scheduled, and unplanned outages occur. The costs of major turnarounds are capitalized as property, plant and equipment and depreciated over the period until the next scheduled turnaround. The costs of all other turnarounds and maintenance activities are expensed in the period incurred, which can

result in volatility in quarterly operating expenses. All turnarounds and maintenance activities impact per-barrel operating expenses because sales volumes are lower in the periods when this work is occurring.

Regulation of Operations

In December 2012, the Alberta government passed the REDA, which consolidated regulatory decision-making for upstream oil, gas, oil sands and coal developments with the AER. The AER assumed the former ERCB's jurisdiction under the OSCA, which requires certain approvals from the AER prior to the operation of an oil sands project, allows the AER to inspect and investigate oil sands operations and, where a practice employed or a facility used in respect of the oil sands operations does not meet operating criteria, approval conditions or regulations, authorizes the AER to make remedial orders such as the imposition of administrative penalties and/or operational constraints. Certain changes to an oil sands operation also require the approval of the AER.

In addition to jurisdiction under the OSCA, the REDA transferred decision-making responsibilities for upstream energy developments under the *Public Lands Act* (Alberta), *Mines and Minerals Act* (Alberta), the *AEPEA* and the *Water Act* (Alberta) from Alberta Energy and AESRD to the AER. This transition of powers has been implemented in three phases. Phase 1 occurred in June 2013 when the REDA came into force and involved the transition of responsibility under the OSCA and other energy statutes from the former ERCB to the AER. Phase 2 was implemented on November 30, 2013 and consisted of the transfer of decision-making powers under the *Public Lands Act* (Alberta) and Part 8 of the *Mines and Minerals Act* (Alberta) from AESRD and Alberta Energy, respectively, to the AER. Phase 3 was implemented on March 29, 2014 and transferred decision-making responsibilities under the AEPEA and the *Water Act* (Alberta) for upstream energy developments from AESRD to the AER.

On June 29, 2012, the Canadian federal government passed Bill C-38, the 2012 Budget Bill. Bill C-38 contained several legislative changes to the federal regulatory system. The most significant change was the complete repeal and replacement of the *Canadian Environmental Assessment Act* (Canada), the central piece of federal environmental legislation, with the *Canadian Environmental Assessment Act*, 2012 (Canada). Some of the significant and relevant aspects of Bill C-38 are: (i) it introduced fixed timelines for regulatory review of major projects by federal regulators; (ii) it reduced duplication between federal and provincial environmental assessment processes; and (iii) it set legally binding timelines for certain key regulatory permitting processes (such as approvals under the *Fisheries Act* (Canada)). In December 2012, the Canadian federal government passed a second omnibus bill, Bill C-45, which contained additional changes to the federal regulatory system, including significant changes to the *Navigable Waters Protection Act* (Canada). These amendments, which came into force on April 1, 2014, narrowed the scope of the *Navigable Waters Protection Act* (Canada) (which is now the *Navigation Protection Act* (Canada)) to focus on specific major watercourses in Canada and removed the requirement for approvals from Transport Canada for water crossings of minor watercourses.

Environmental Regulation and Protection

General

The oil and gas industry in Alberta is subject to extensive controls and regulations. The regulatory scheme, as it relates to oil sands, is somewhat different from that relating to conventional oil and gas production. Outlined below are some of the more significant aspects of the legislation and regulations governing the mining, extraction, upgrading and marketing of oil sands.

Oil sands operations, including Syncrude, are subject to environmental regulation pursuant to provincial and federal legislation. Environmental legislation requires various approvals and provides for restrictions and prohibitions on releases or emissions of various substances produced or utilized in association with certain oil and gas industry operations. In addition, legislation requires that facilities and

operating sites be abandoned and reclaimed to the satisfaction of provincial authorities. A breach of such legislation may result in the imposition of fines and penalties. In Alberta, environmental compliance is primarily governed by the AEPEA. The AEPEA imposes certain environmental responsibilities on oil and natural gas operators in Alberta and, in certain instances, also imposes significant penalties for violations. To the best of our knowledge, SCL has received and presently maintains the requisite environmental approvals necessary to operate the Syncrude Plant.

The December 1999 AEUB approval of Syncrude's upgrading expansion application allows production of 173 million barrels of SCO per year using technology identified in the application. This permit expires on December 31, 2035. Environmental approvals (the majority of which are managed by the AER through the AEPEA and the *Water Act* (Alberta)) and resource development approvals (primarily managed by the AER under the OSCA) have interrelated conditions governing both energy resource management and environmental protection issues.

In 1996, Syncrude submitted an application and environmental impact assessment ("EIA") for the Aurora mine project to the ERCB and AENV. Following a review of the application, EIA and supplementary filings, Syncrude received ERCB Approval 8250 for the Aurora mine project, which included the Aurora North and South mines and supporting infrastructure. AENV subsequently issued an approval under the AEPEA for the construction, operation, and reclamation of the Aurora North mine. ERCB Approval 8250 (subsequently replaced with Approval 10781) stipulated that Syncrude not begin development of the Aurora South mine until it had completed additional evaluations and submitted them to the ERCB. These evaluations were submitted to the AER, the successor to the ERCB, in 2014.

Syncrude's AEPEA approvals also regulate the discharge of substances into the air and water. These approvals were issued with 10 year terms, the maximum term permitted by this legislation. The renewal or modification of approvals will involve the AER soliciting the views of stakeholders (the local community, Aboriginal population and other interested persons). Renewal or modification of approvals is often conditional, permitting the AER to review the effect of discharges or the implementation and effectiveness of new technologies. AENV approval for the Aurora North facilities was received in 1998. A new AEPEA approval, governing both the Mildred Lake and Aurora North facilities, was issued in June 2007 and is effective until June 23, 2017.

Land Use

On August 22, 2012, the Alberta government approved the LARP, which came into effect on September 1, 2012. The LARP was the first regional plan to be developed under the *Alberta Land Stewardship Act* of 2009. The LARP covers the northeast corner of Alberta and the entirety of the Athabasca oil sands region. Among other provisions, the LARP requires a cumulative effects management approach which involves managing air, water and biodiversity through management frameworks that set environmental limits and triggers. Syncrude will have to address these effects in their regulatory submissions for new and existing projects. Some of the key management frameworks are not complete so the full impact of the LARP on resource development is not yet known. Syncrude's leases are not impacted by the conservation areas created by the LARP in 2012.

Reclamation

Syncrude Participants, including Canadian Oil Sands, are liable for their share of ongoing obligations for the ultimate reclamation and closure of the Syncrude Joint Venture properties. The asset retirement obligation ("ARO") represents the present value estimate of Canadian Oil Sands' share of these costs for the operating mines, utilities, extraction and upgrading facilities.

Canadian Oil Sands records the discounted estimated value of the future reclamation and closure costs as an ARO on our Consolidated Balance Sheet with a corresponding increase to property, plant and

equipment. The depreciation expense on the property, plant and equipment is recorded in depreciation and depletion, and the accretion expense on the ARO is recorded in net finance expense. Canadian Oil Sands' ARO increased from \$896 million at December 31, 2013 to \$1,219 million at December 31, 2014, primarily due to a one per cent decrease in the interest rate used to discount future reclamation and closure expenditures (from 3.25 per cent at December 31, 2013 to 2.25 per cent at December 31, 2014). The annual review of estimated future reclamation and closure expenditures also resulted in an \$89 million increase in the discounted ARO and a \$215 million increase in the undiscounted obligation (from \$2,160 million at December 31, 2013 to \$2,375 million at December 31, 2014).

Canadian Oil Sands' share of Syncrude's reclamation expenditures was \$18 million in 2014 and \$42 million in 2013. We anticipate our share of Syncrude's reclamation expenditures to be \$18 million in 2015.

The Syncrude Joint Venture is required to post annually with the AER irrevocable letters of credit to secure the reclamation and closure obligations of the Syncrude Project. As at December 31, 2014, the Corporation had posted letters of credit with the Province of Alberta in the amount of \$75 million (\$75 million in 2013), to secure its pro rata share of the reclamation and closure obligations of the Syncrude Participants. The AER's Mine Financial Security Program governs the level of security required.

In addition to posting a letter of credit for its share of reclamation obligations, Canadian Oil Sands currently contributes \$0.25 for each barrel of SCO produced and attributable to our 36.74 per cent Syncrude working interest to a reclamation trust to fund our share of reclamation and closure obligations for the Syncrude Project. We have the right to adjust the amount deposited in the reclamation trust from time to time as estimates of final reclamation and closure costs change. As at December 31, 2014, we have accumulated approximately \$87 million (including interest earned on contributions) towards future reclamation and closure costs in the reclamation trust. At December 31, 2013, this amount was \$78 million.

Syncrude's long term plan is to return the land to a stable, biologically self-sustaining condition with a vision of creating an area of forest, parklands and lakes. As at December 31, 2013, Syncrude had approximately 3,400 hectares of permanently reclaimed land, 104 hectares of certified reclaimed land (Gateway Hill discussed below) and approximately 1,075 hectares of soils placed and contoured and ready for planting. The 2014 reclamation numbers are not yet available. Syncrude has planted approximately 7.2 million seedlings in the region since 1978. A portion of the land that has been reclaimed by Syncrude is used as a grazing ground for more than 300 wood bison.

In addition to Syncrude's permanently reclaimed land, in 2008, the Alberta government certified a parcel of reclaimed land north of Fort McMurray. The 104 hectares, known as Gateway Hill, was submitted by Syncrude to the Alberta government in 2003 for certification. AEPEA requires operators to conserve and reclaim specified land and obtain a reclamation certificate. These certificates are issued to operators when their site has been successfully reclaimed to the satisfaction of the Alberta government. Syncrude was the first in the oil sands industry to receive certification for oil sands mining land that had been reclaimed.

Greenhouse Gas Emissions

In 2007, the Alberta government's Specified Gas Emitters Regulation under the *Climate Change Emissions Management Act* (Alberta) came into effect. The current regulation requires that facilities emitting more than 100,000 tonnes of GHG per year must reduce their GHG emissions intensity by 12 per cent over baseline emissions intensity levels. If the emissions intensity target is not met through improvements in operations, compliance tools include: per tonne payment into the climate change and emissions management fund; purchase of Alberta based offsets; or purchase of emission performance credits from a different Alberta facility. The charge payable to the climate change and emissions

management fund is \$15 per tonne for each tonne in excess of the target. These payments are deposited into an Alberta-based technology fund for developing infrastructure to reduce emissions or support research into climate change solutions. The regulation pertaining to GHG compliance costs has been in effect since July 1, 2007 and was to expire in September 2014, however, the Alberta government has extended the expiry date to the end of June 2015.

In 2014, Syncrude accrued approximately 30 cents per barrel, or approximately \$29 million, for compliance with the Specified Gas Emitters Regulation. For 2013, Syncrude paid \$17 million into the technology fund and in 2012, \$20 million. The cost estimate for 2014 is preliminary, pending confirmation of Syncrude's actual CO₂ emission intensity level. Assuming current government regulation and budgeted production and operating performance, we expect that Syncrude's compliance costs for the Specified Gas Emitters Regulation will be approximately \$38 million in 2015.

The Canadian federal government has contemplated various climate change strategies in recent years ranging from a cap-and-trade regime to intensity based reduction targets. On January 31, 2010, the Canadian federal government committed under the Copenhagen Accord to reducing GHG emissions by 17 per cent from 2005 levels by 2020, which is linked to the same target adopted by the United States. The Copenhagen Accord does not contain any binding commitments for reducing GHG emissions, nor does it include any discussion of compliance mechanisms. To date, the Canadian federal government has pursued a sector-by-sector regulatory approach beginning with the electricity and transportation sectors. The Canadian federal government is currently looking at how to regulate GHG emissions from oil sands operations and conventional crude oil and natural gas extraction. The Canadian federal government, however, has not yet passed any broad climate change legislation or regulations that target the oil sands sector.

Tailings

In February 2009, the ERCB issued Directive 074. The directive established performance criteria for tailings operations and requirements for the approval, monitoring and reporting of tailings ponds and plans. Directive 074 requires operators to submit tailings plans to the AER (the successor to the ERCB). It also requires the submission of quarterly progress reports on fines capture.

In September 2014, Syncrude submitted their annual tailings plan, as required by Directive 074. This plan outlines a multi-pronged approach for meeting the requirements of Directive 074 through the implementation of three main tailings technologies: water capping, composite tails and centrifuge technology.

In addition to Directive 074, AESRD is also developing the TMF, which is anticipated to be finalized in 2015. The TMF is an overarching framework to manage all aspects of tailings including: volume of fluid fine tails, size of tailings ponds, GHG impact, water use/re-use/return; progressive reclamation and the use of research and development.

Oil Sands Monitoring

In February 2012, the Canadian federal and Alberta governments released the Joint Canada-Alberta Implementation Plan for Oil Sands Monitoring (the "JOSM"). The JOSM, which costs industry up to \$50 million per year, outlined an enhanced oil sands monitoring program that takes an integrated approach to air, land, water and biodiversity monitoring. The Plan subsumed and built on existing regional monitoring efforts previously carried out by a variety of organizations. As of April 2014, administration of the JOSM is carried out by the Alberta Environmental Monitoring, Evaluation and Reporting Agency (the "AEMERA"), a new arm's length environmental monitoring agency established under the *Protecting Alberta's Environment Act* (Alberta). In addition to its responsibilities under the JOSM, the AEMERA is required to appoint a Science Advisory Panel to periodically review the scientific

basis and the components of the AEMERA's monitoring, evaluation and reporting activities and advise the AEMERA regarding the scientific integrity of environmental monitoring in Alberta.

Industry Collaboration Initiatives

In 2012, a number of oil sands producers formed COSIA, which is focused on accelerating the pace of improving environmental performance in Canada's oil sands. The creation of COSIA builds on the work done by both oil sands industry members and research and development organizations such as the Canadian Oil Sands Network for Research and Development, the Oil Sands Leadership Initiative and the Oil Sands Tailings Consortium. COSIA's goal is to bring together industry, government, academia and the public to improve measurement, accountability and environmental performance in the oil sands. Syncrude is a member of COSIA.

Social and Environmental Policies

Canadian Oil Sands is not the operator of the Syncrude Project. SCL, as the operator of the Syncrude Project, has policies relating to safety, stakeholder relations, Aboriginal relations and environmental protection. SCL also participates in various organizations concerned with environmental, Aboriginal and community development matters. Furthermore, through the MSA, SCL has implemented certain ExxonMobil global practices in several areas, including without limitation, safety, energy management, health and environmental performance.

Lease Tenure

Oil from oil sands is produced under oil sands leases granted by the Province of Alberta. Such leases have initial terms which vary in length but generally are for 15 years. Although the terms of future leases may vary, the current Syncrude leases have, for the most part, 15-year terms. If production attributable to a lease exceeds the minimum production thresholds set forth in the lease, it automatically renews at the end of each term. In addition, leases renew automatically if a development plan for a project involving the lease has been approved by the Alberta Minister of Energy and is being pursued by the lessor. In 1997, the Province of Alberta approved the continuation of the four Aurora leases (being Leases 10, 12, 31 and 34) based on the Syncrude Project development plan, including the Aurora project, and so long as such plan and approval is in effect and being followed, the Aurora leases will continue to renew at the end of each term. In 1999, SCL received confirmation that Leases 29 and 30 also are included for tenure purposes within the Syncrude Project development plan. In 2002, Leases 17 and 22 were continued under section 13 of the Oil Sands Tenure Regulations AR 50/2000 for an indefinite term with a production status.

In 2009, as part of a leasehold swap aimed at increasing recovery of bitumen from the government leases by all oil sands operators, Syncrude acquired a portion of Lease 52 from Fort Hills Energy L.P.

A portion of Leases 29 and 31 are subject to an option held by third parties. During the second quarter of 2014, the third parties exercised their option to acquire a portion of Leases 29 and 31. These option portions contain prospective resources. Please see the discussion regarding prospective resources under "*Reserves Data and Other Information*" on page 46 of this AIF.

Crown Royalties

The Province of Alberta imposes royalties of varying rates on the production of bitumen and crude oil from lands where it owns the mineral rights. The bitumen recovered by Syncrude is subject to a royalty, which SCL pays to the Alberta government on behalf of the Syncrude Participants.

A new Crown royalty framework became effective January 1, 2009 for the Alberta oil and gas industry. Pursuant to the Alberta Crown Agreement, the Syncrude Participants had an agreement with the Alberta government which codified Syncrude's Crown royalty terms to December 31, 2015. However, the Syncrude Participants entered into negotiations with the Alberta government in 2008 to determine how the Syncrude Project would be transitioned to the new Crown royalty framework.

Beginning in 2009, Syncrude transitioned to paying Crown royalties based on deemed bitumen revenues, less allowed operating, development and capital costs related to bitumen, rather than on the production of SCO. From 2009 through 2015, Syncrude's Crown royalties are determined pursuant to the Syncrude Royalty Amending Agreement and the Syncrude Bitumen Royalty Option Agreement. After 2015, Syncrude will be subject to the generic Crown royalty framework and the Syncrude Bitumen Royalty Option Agreement

Under the Syncrude Royalty Amending Agreement, the Syncrude Participants pay the greater of 25 per cent of net deemed bitumen revenues, or one per cent of gross deemed bitumen-based revenues, plus an additional royalty of up to \$975 million (\$358 million net to Canadian Oil Sands) for the period January 1, 2010 to December 31, 2015. The additional royalty of \$975 million is reduced proportionally if bitumen production is less than 345,000 barrels per day over the period and is payable in six annual installments (which are paid in January of the subsequent year), as per the schedule outlined below:

(\$Millions)							
	2010	2011	2012	2013	2014	2015	Total
Syncrude Canada Ltd.	75	75	100	150	225	350	975
Canadian Oil Sands' Share	27	27	37	55	83	129	358

Under the Syncrude Bitumen Royalty Option Agreement, costs related to capital expenditures that were deducted in computing Crown royalties on SCO prior to 2009, and which expenditures are no longer associated with the royalty base, are recaptured by the Crown. Gross recapture amounts totaling approximately \$5 billion (\$1.8 billion net to Canadian Oil Sands) will reduce deductible costs in calculating Crown royalties over the 25 year period 2009 to 2033 resulting in additional future Crown royalties of approximately \$1.25 billion plus interest (\$459 million net to Canadian Oil Sands plus interest (based on current Canadian federal government long-term bond rates)) over that time period.

Under the Syncrude Royalty Amending Agreement, prior to 2016, Syncrude's bitumen value is determined from the deemed bitumen value calculated under the generic Crown royalty framework and adjusted for quality differences. The agreement also provides that a minimum bitumen value, or "floor price", may be imposed in circumstances where Canadian heavy oil prices are temporarily suppressed relative to North American heavy oil prices.

After 2015, the Syncrude Project will be subject to the generic Crown royalty framework that applies to most of the oil sands industry in Alberta today. Syncrude's royalty rates will be based on a sliding scale royalty rate that responds to Canadian dollar equivalent WTI ("C\$-WTI") price levels. Under this regime, the Crown's royalty from the Syncrude Project will be the greater of the gross royalty and the net royalty for any given period. The gross royalty starts at one per cent of gross deemed bitumen revenues when C\$-WTI oil is less than or equal to \$55 per barrel and increases up to nine per cent of gross deemed bitumen revenues at a C\$-WTI price of \$120 per barrel or higher. The net royalty starts at 25 per cent of net deemed bitumen revenues and increases for every dollar the C\$-WTI price increases above \$55 per barrel up to 40 per cent of net deemed bitumen revenues at a C\$-WTI price of \$120 per barrel or higher.

Copies of the Syncrude Royalty Amending Agreement and the Syncrude Bitumen Royalty Option Agreement are available on the Corporation's profile on SEDAR at www.sedar.com as material contracts of the Corporation.

Taxes

The Corporation's earnings are subject to federal income tax at a rate of 15% and Alberta income tax at a rate of 10%.

During 2011, the Canadian federal government enacted legislation to change the taxation of partnership income. Beginning in 2012, partnership income earned by COSP must be included in the taxable income of COSP's corporate partners based on their tax year ends, rather than the tax year of COSP. The change has a five year transition period and had no impact on Canadian Oil Sands' net earnings in 2014.

Employees

As at December 31, 2014, the Corporation employed 23 full-time and four part-time employees and three contract employees.

As at December 31, 2014, as the operator of the Syncrude Project, SCL employed approximately 5,100 full time equivalent positions, all of whom were non-unionized. While it is believed that SCL will remain non-unionized, no assurance can be given that the workforce will not become unionized.

SCL also uses the services of various outside contractors to provide contract mining and maintenance support for certain areas of the Syncrude Plant. Additional contractors also are required during shutdowns, maintenance work and major capital construction. Most of the workers employed by these contractors are unionized. Labour stability of the unionized contractor work force is maintained through a number of industry and site-wide agreements, which set labour rates and working conditions for unionized trade workers engaged in construction and maintenance activities at various projects in Alberta, including the Syncrude Plant.

RISK FACTORS

Risks Relating to Canadian Oil Sands' Business

The financial results of Canadian Oil Sands are highly dependent on the price of crude oil

The financial results and financial condition of Canadian Oil Sands are significantly impacted by crude oil prices.

Prices for oil are subject to large fluctuations in response to changes in the global and regional supply and demand for oil as well as numerous other factors including: the condition of the Canadian, United States and global economies; the actions of the Organization of Petroleum Exporting Countries; access to markets and sufficient pipeline and rail capacity; governmental regulation; political stability in the Middle East and elsewhere; war, or the threat of war, in oil producing regions; the domestic and foreign supply of oil and refined products; the price of foreign imports of crude oil and refined products and the availability and price of alternate fuel sources. All of these factors are beyond our control and can result in a high degree of price volatility not only in crude oil prices, but also fluctuating price differentials between heavy and light grades of crude oil and between SCO and light crude oil benchmarks such as WTI and European Brent, all of which can impact prices for SCO.

During the past two years, WTI monthly average prices have fluctuated from highs of U.S. \$107 per barrel to lows of U.S. \$47 per barrel. This monthly average WTI benchmark has traded at discounts to monthly European Brent prices ranging from a \$2 per barrel discount to a \$21 per barrel discount over the same period. Canadian Oil Sands' realized SCO to WTI monthly average price differential has ranged from an \$8 per barrel premium to a \$15 per barrel discount over the last two years.

A prolonged period of low crude oil prices could affect the value of our interest in the Syncrude Project and the level of capital investment and could ultimately result in curtailment of production. Any substantial and extended decline in our realized SCO price would have an adverse effect on Canadian Oil Sands' cash flow from operations and would likely affect our ability to pay dividends and to repay our debt obligations. A prolonged period of low crude oil prices could also result in the impairment of Canadian Oil Sands' assets, which would likely have a negative impact on our financial condition.

While the Syncrude Project has not been shut down for non-operational reasons since production commenced in 1978, a prolonged period of low oil prices could result in production being suspended. Any such suspension of production could expose Canadian Oil Sands to significant additional expense and would negatively impact its ability to pay dividends and repay its debt obligations. A prolonged period of low oil prices could ultimately render the Syncrude Project uneconomic.

Operating and capital costs may continue to materially increase

If operating and capital costs continue to increase materially, such increases will have an adverse effect on the business and financial condition of Canadian Oil Sands and could ultimately render the Syncrude Project uneconomic. Operating and capital costs have increased, and may continue to increase, as a result of competition from other oil sands producers for limited resources, environmental and emissions regulations, water and tailings management requirements and operational reliability issues.

There are a number of risks associated with the Syncrude operations that could have a material adverse impact on Canadian Oil Sands

Our investment in Syncrude is our only producing asset and our results depend on Syncrude's operations. The Syncrude Project is a 24-hour per day, 365-day per year operation with complex, interdependent facilities. The shutdown of any part of Syncrude's operation could significantly impact the production of SCO. Causes of production shortfalls and/or interruptions may include, but are not limited to: equipment failures; design errors; operator errors; extended weather-related shutdowns; or catastrophic events such as fires, storms, explosions or dam failures.

Syncrude is currently undertaking various operational optimization initiatives. The expected benefits and improvements in reliability and production resulting from these initiatives may not be realized.

Syncrude strives for a safe operation. However, personal injuries and deaths unfortunately have occurred in the past. Injuries or deaths may occur at Syncrude, which could result in financial, regulatory or criminal penalties.

The Syncrude operation has particular risks, such as settling basin dyke failures, fires, explosions, gaseous leaks, spills and migration of harmful substances, any of which can cause damage or harm to people, the environment or property.

Syncrude currently has a large inventory of water stored on site and such inventory is growing annually due to the importation and required capture of water. Syncrude is developing a water management plan that involves treatment and water return. However, Syncrude has not received approval to return any water from its operation. If Syncrude is unable to return water, this may have a negative impact on the cost of its operations or its ability to operate.

Syncrude needs to treat and store its fluid fine tailings in order to run its operations. If Syncrude cannot effectively treat and store its fluid fine tailings, then this could result in increased costs of operation and production constraints.

The geology of the oil sands and the limestone base under the oil sands could pose the risk of underground aquifers entering and flooding the mine area, thereby reducing the amount of ore available for mining and reducing tailings storage capacity.

Syncrude's operations use electrical power generated within the Syncrude Project as well as electrical power sourced from the Alberta power grid. An interruption in either the power supply generated within Syncrude or sourced from the Alberta power grid would have a negative impact on Syncrude's production.

The need for the orderly development of ore bodies or the processing of new or different grades of ore may impair the profitability of a mine and upgrading facility in any particular period.

Syncrude is subject to other operational risks such as terrorism, trespass, sabotage and theft.

The Syncrude Project is located in an area which is serviced by one all-weather provincial highway from Fort McMurray. In the event that the road is closed due to climatic conditions or other factors for a prolonged period of time, SCL may encounter difficulties in obtaining materials and labour required for it to continue production.

Transportation infrastructure and marketing issues could have a material adverse impact on Canadian Oil Sands

All of our Syncrude production is transported through the AOSPL pipeline system, which delivers SCO from the Syncrude plant site to Edmonton, Alberta. The AOSPL pipeline system feeds into various other crude oil pipelines that are used to deliver SCO to refinery customers within Canada and the United States. Lack of sufficient pipeline capacity or interruptions in pipeline operations could result in apportionment of volumes and therefore adversely impact our crude oil production, sales volumes and/or the prices received for SCO. These may be caused by the inability of a pipeline to operate, or they can be related to capacity constraints as the supply of crude oil into the system exceeds the infrastructure capacity. In addition, if the AOSPL pipeline system is unable to ship SCO for an extended period of time this would result in the curtailment or shut-down of production at Syncrude which would have a material adverse effect on the business and financial condition of Canadian Oil Sands.

Crude oil supply growth, downstream operational incidents and increased maintenance and integrity programs have led to apportionment of volumes on certain pipelines over the past number of years. Apportionment has restricted our ability to reach preferred markets and adversely impacted our price realizations. A number of projects to build new pipelines, or expand and extend existing pipelines, are currently planned with significant new capacity projected to be available over the coming years. There can be no certainty, however, that investments will be made or that regulatory approvals will be received to provide this capacity or that current capacity will not encounter operational incidents. In addition, planned or unplanned shutdowns, reduced processing rates or closures of our refinery customers may limit our ability to deliver SCO.

Pipeline and rail access and capacity, transportation costs and tariffs, market access and price differentials with competing products are all factors that can affect sales volumes and the realized selling price for SCO. As crude oil production rises and traditional light crude oil refineries finalize projects to refine heavy and sour crudes, we anticipate some of our SCO will increasingly be consumed at more distant delivery points. Pipeline transportation costs will rise, and COS' price realization may be negatively impacted by these costs as well as supply and demand factors in these markets. As a result, our realized selling price for SCO may be negatively impacted in the future.

The petroleum industry is highly competitive, including the distribution and marketing of petroleum products. Substantially all of our production is currently consumed by refineries in Canada and

the United States for further processing into refined products. We compete for these markets against other sources of crude oil and these refineries compete against other refineries and imported refined products. The petroleum industry also competes with other industries in supplying energy, fuel and related products to consumers. The price received for SCO or our ability to deliver SCO may be limited with negative implications on revenues and cash flow from operations if (i) supply of crude oil or refined products increases, (ii) North American and/or global demand for crude oil or products decreases, or (iii) if planned or unplanned shutdowns of refineries generally or of refineries that process SCO occurs.

Environmental legislation and regulation in oil importing jurisdictions regulating the carbon content of fuels could result in increased costs and/or reduced cash flows to the Corporation. For example, certain jurisdictions in North America and Europe, have passed or considered legislation which, in some circumstances, considers the lifecycle greenhouse gas emissions of fuel and which may negatively affect marketing of SCO, or require the purchase of emissions credits in order to affect sales in such jurisdictions. The passing of such legislation may set a precedent for other countries wishing to adopt legislation or regulations that specifically target unconventional crude oils such as oil sands crude oil.

SCO is carried on pipelines and railways that cross environmentally sensitive areas. Any spill of SCO into such environmentally sensitive areas could have a negative impact on the environment, our reputation and our ability to transport SCO and potentially expose Canadian Oil Sands to clean up costs.

The petroleum industry and energy sector are highly competitive

Syncrude faces risks associated with competition amongst other oil sands producers for limited resources, in particular skilled labour, in the Wood Buffalo Region where Syncrude and other oil sands producers operate. The demand for these resources creates costs pressure on products and services to operate, maintain and grow Syncrude's facilities. In addition, the competition for skilled labour has put pressure on recruiting, training and retaining the necessary personnel to operate Syncrude's facilities effectively and efficiently. Limitations on the availability of an experienced workforce, including high attrition rates, increases the risk of design error or operator error.

Any increase in mining and manufacturing activity causes longer procurement lead times for many materials used in the Syncrude operation. Over the last several years, Syncrude has had to place an emphasis on maintenance planning and scheduling activities, with special attention to ensuring that adequate spare parts inventories are on hand at all times. Still, certain suppliers have been challenged to keep ahead of increasing demand for maintenance and operating materials. If Syncrude cannot obtain such materials for its operations, production will be impacted and consequently, the sales volumes and cash flow from operations for Canadian Oil Sands will be negatively impacted.

New technologies may make the cost of oil sands mining and/or the Syncrude Project less competitive and could ultimately render the Syncrude Project uneconomic.

Syncrude is subject to environmental legislation in all jurisdictions in which it operates and any changes in such legislation could negatively affect its operations and Canadian Oil Sands' financial results

Environmental and emissions regulation by governmental authorities could significantly increase the cost of operation and reclamation and closure.

Each of the Syncrude Participants is liable for its share of the obligations for the ultimate reclamation and closure of the Syncrude Project site upon abandonment. While the Ownership and Management Agreement that created the Syncrude Joint Venture is very clear that all obligations are several and not joint, legislation or the courts may specifically impose joint and several liability on every owner.

Syncrude produces and stores sulphur that it does not sell in sulphur blocks at its plant site. There can be no assurance that future environmental regulations pertaining to the use, storage, handling and/or disposal of sulphur will not adversely impact the unit costs of production of SCO.

As the Syncrude operations involve the use of water and create emissions such as sulphur dioxide, carbon dioxide, oxides of nitrogen and volatile organic compounds, legislation which significantly restricts or penalizes water use and/or emissions may have a material impact on our operations. No assurance can be given that existing or future environmental regulations will not adversely impact the ability of the Syncrude Project to operate at present levels or increase production, or that such regulations will not result in higher unit costs of production.

The LARP requires a cumulative effects management approach which involves managing air, water and biodiversity through management frameworks that set environmental limits and triggers. Syncrude will have to address these effects in their regulatory submissions for new and existing projects. Some of the key management frameworks are not complete so the full impact of the LARP on resource development is not yet known. While the existing management frameworks should not affect Syncrude's existing approvals or its operations in the short-term, regional initiatives may be required in the future to ensure that cumulative effects remain below the thresholds contained in the management frameworks. This could adversely impact the ability of Syncrude to operate at present levels or increase production, or result in higher unit costs of production.

Syncrude produces a significant volume of fluid fine tailings, which are presently held in settling basins. Syncrude's closure and reclamation plan and its AER approval depends on the use of composite tails, centrifuge and end pit lakes technology to manage tailings fluids and solids associated with bitumen production. There is an inherent risk that such technologies used by Syncrude may not be as effective as desired or perform as required in order to meet the approved closure and reclamation plan, Directive 074 or the TMF once it is finalized. Directive 074 allows the AER to take enforcement action against companies that fail to meet industry-wide tailings management criteria. Enforcement actions range from non-compliance fees to increased inspections and suspension or cancellation of approvals. Directive 074 is performance-based, and gives companies the flexibility to select the technology most applicable to their operation in order to achieve the performance criteria. The TMF, which is anticipated to be finalized in 2015, will be an overarching framework to manage all aspects of tailings including: volume of fluid fine tails, size of tailings ponds, GHG impact, water use/re-use/return; progressive reclamation and the use of research and development. The details of the TMF are not yet known.

While Syncrude continues to develop tailings and fluid fine tailings reclamation technologies, there is a risk of increased costs to develop and implement various measures, the potential for tailings specific regulatory approval conditions to be attached to future regulatory applications and/or renewals and a risk that Syncrude's approvals could be suspended or cancelled if it cannot comply with the requirements of Directive 074 or the TMF once it is finalized, all of which could have a material adverse effect on Canadian Oil Sands' business and financial condition.

Canadian Oil Sands has exposure to liquidity risk

Liquidity risk is the risk that Canadian Oil Sands will not be able to meet its financial obligations as they become due and is impacted by: the amount and timing of operating commitments, future capital expenditure requirements and debt repayments as well as the adequacy of financing available through bank credit facilities or debt and equity capital markets. In addition, a downgrade in the Corporation's credit rating may impact the cost of and our ability to access financing and may require the Corporation to provide financial security under certain transportation and storage contracts.

The ability to make scheduled payments on or to refinance debt obligations depends on the financial condition and operating performance of the Corporation, which is subject to prevailing

economic and competitive conditions and to certain financial, business and other factors beyond its control. Volatility in the credit markets may increase costs associated with debt instruments due to increased spreads over relevant interest rate benchmarks, or affect the Corporation's, or third parties that the Corporation seeks to do business with, ability to access those markets. The Corporation may be unable to maintain a level of cash flow from operations sufficient to permit it to pay the principal, premium, if any, and interest on its indebtedness. In addition, there may be volatility in the capital markets and access to financing, although currently available, can be uncertain. These conditions could have an adverse effect on the industry in which the Corporation operates and its business, including future operating and financial results.

Canadian Oil Sands may be impacted by risks inherent in the execution of and/or integration of a major project into existing operations

There are risks associated with the execution of Syncrude's major projects and future growth and development projects. These risks include: our ability to obtain the necessary regulatory, environmental and other approvals; Syncrude's ability to successfully consult with local stakeholders and Aboriginal groups; the impact of technology on operations and processes and how new complex technology may not perform as expected; risks relating to the commissioning and integration of new facilities into a complex operation; risks relating to schedule, resources and costs, including the availability and cost of materials, equipment and qualified personnel, especially skilled construction and engineering labour; the impact of general economic, business and market conditions; the impact of weather conditions; our ability to finance growth if commodity prices were to stay at low levels for an extended period; the impact of new entrants to the oil sands business which could take the form of competition for skilled people, increased demands on the Wood Buffalo Region, Alberta infrastructure (for example, housing, roads and schools) and price competition for products sold into the marketplace; and the effect of changing government regulation and public expectations in relation to the impact of oil sands development on the environment.

There is a risk that maintenance at Syncrude will be required more often than currently planned or that significant capital projects could arise that were not previously anticipated.

Capital projects may experience cost overruns

There is a risk of increased cost estimates for major projects, which encompass the conceptual stage through to final scope design, including cost estimates based on detailed engineering. These projects typically evolve over time and updates for significant timing and cost estimate changes may be required during project construction. At each stage of these major projects, cost estimates involve uncertainties. Accordingly, actual costs can vary from these estimates and these differences can be significant.

Public perception of Canada's oil sands may have a negative impact on Syncrude's operations and Canadian Oil Sands' business

Development of Canada's oil sands has received significant attention in political, media and activist commentary on the subject of greenhouse gas emissions, water usage, land reclamation and impacts on local stakeholders and Aboriginal groups. Public concerns regarding such issues may directly or indirectly have a negative impact on the profitability of Canadian Oil Sands by: (i) motivating environmental and emissions regulation by governmental authorities, which could increase the cost of operation and reclamation and closure; (ii) compelling legislation or policy that limits the purchase of crude oil produced from Canada's oil sands by governments or other consumers, which, in turn, may limit the market for SCO and reduce its price; and (iii) resulting in proposed pipelines not being able to receive the necessary permits and approvals, which, in turn, may limit the transportation for SCO and reduce its price.

The Syncrude Project's operations are subject to extensive government regulation; the costs of compliance with additional government regulation and the cancellation of government licenses and leases could have a material adverse effect on Canadian Oil Sands

The Syncrude Project's mining, extraction, upgrading and utilities activities are subject to extensive Canadian federal, provincial and local laws and regulations governing exploration, development, transportation, production, exports, labour standards, occupational health, waste disposal, water usage, protection and reclamation of the environment, safety, hazardous materials, toxic substances and other matters. We believe that SCL is in substantial compliance with all applicable laws and regulations. Amendments to current laws and regulations governing operations and activities of mining and refining companies and the more stringent implementation thereof are actively considered from time to time and the implementation thereof could have a material adverse impact on the Syncrude Project. There can be no assurance that the various government licenses granted to the Syncrude Project will not be cancelled or will be renewed upon expiry.

There is a risk that federal, provincial or municipal tax laws and government incentive programs relating to the Syncrude Project, and the mining and oil and gas industries generally, will be changed in a manner which may adversely affect the Syncrude Project and Canadian Oil Sands.

From 2009 through 2015, Syncrude's Crown royalties are determined pursuant to certain agreements with the Alberta government (see "Crown Royalties" on page 25 of this AIF). However, there can be no assurance that the Alberta government will not make changes to these agreements or the general Crown royalty regime that would negatively affect our cash flow from operations.

The Syncrude Project facility approval expires on December 31, 2035 unless extended. There can be no assurance that Syncrude will continue to meet the conditions of its leases. If Syncrude cannot meet the conditions of its leases, such leases may be cancelled, which would have a material adverse impact on the Syncrude Project and Canadian Oil Sands.

Canadian Oil Sands has exposure to other financial market risks

Canadian Oil Sands is subject to other financial market risk as a result of fluctuations in foreign currency rates, interest rates and credit risks

Foreign Currency Risk

Canadian Oil Sands' results are affected by fluctuations in the U.S./Canadian currency exchange rates as sales generated are based on a WTI benchmark price in U.S. dollars, while operating expenses and capital expenditures are denominated primarily in Canadian dollars. During 2014 and 2013, the U.S. to Canadian dollar exchange rate ranged from a low of \$0.86 U.S./Cdn to a high of \$1.02 U.S./Cdn. Our sales exposure is partially offset by U.S. dollar crude oil purchases, our share of Syncrude's U.S. dollar operating and capital costs, interest costs on U.S. dollar denominated long-term debt and, in periods when our U.S. dollar denominated long-term debt matures, the principal repayments.

Interest Rate Risk

Canadian Oil Sands is exposed to interest rate risk as changes in market interest rates may affect the Corporation's financial results and financial condition.

The principal exposure relates to the Corporation's long-term debt, in particular the refinancing of our fixed rate long-term debt on maturity or, to the extent there are amounts drawn, our variable-rate credit facilities. The next senior note maturity is in 2019 and, at December 31, 2014, \$140 million was drawn on

the credit facilities. The interest rate the Corporation pays on its long-term debt is also impacted by the Corporation's credit ratings.

Changes in interest rates also impact the Corporation's short-term investments which are continually reinvested given their maturities of less than 90 days at purchase, our obligation for employee future benefits and our asset retirement obligation. Changes in interest rates impact the carrying value of the accrued benefit liability as well as the ongoing interest costs, current service costs and cash funding. Interest rates also impact the carrying value of the asset retirement obligation and the related accretion and depreciation and depletion expenses.

Credit Risk

Canadian Oil Sands is exposed to credit risk primarily through customer accounts receivable balances, financial counterparties with whom the Corporation has invested its cash and cash equivalents and with its insurance providers in the event of an outstanding claim.

Certain decisions regarding the operation of the Syncrude Project require unanimous agreement among the other Syncrude Participants

The Syncrude Project is a joint venture currently owned by seven Syncrude Participants. Each Syncrude Participant is entitled to one vote. Operating decisions and those relating to debottlenecking matters require a 51 per cent majority with at least three Syncrude Participants' approving, while major growth decisions outside of the original scope of the operations as well as producing multiple products rather than a single product require unanimous approval. Canadian Oil Sands, through COSP, has a representative who chairs Syncrude's Management Committee, which is a committee of the Syncrude Participants that determines the oversight of the Syncrude Joint Venture. Future plans of the Syncrude Project will depend on such agreement and may depend on the financial strength and views of the other Syncrude Participants at the time such decisions are made. The other Syncrude Participants may have objectives and interests that do not coincide with and may conflict with Canadian Oil Sands' interests.

The MSA may be cancelled at any time on 24 months' notice

The MSA may be cancelled by either SCL or Imperial Oil on 24 months' notice and the transition may have a negative impact on Syncrude's operations.

The implementation of future GHG regulations could increase Syncrude's operating expenses, capital costs and future development plans

Numerous uncertainties remain regarding the impact of the Canadian federal government's sector-by sector review of GHG emissions and the impact such review will have on the oil sands. Additionally, the lack of certainty regarding how any future federal GHG legislation will harmonize with the Alberta Specified Gas Emitters Regulation makes it difficult to ascertain the cost estimate of GHG regulation compliance, including when third party costs factor their way into Syncrude's supply chain of goods and services. There is no assurance that the cost impact to Syncrude and Canadian Oil Sands of federal GHG regulation will not be significant, which could result in a material adverse effect on Syncrude's operations and our financial condition. Similarly, any change to the Specified Gas Emitters Regulation or the compliance costs under that Regulation could result in a material adverse effect on Syncrude's operations and our financial condition.

Certain aspects relating to oil reserves and resources data and future net revenue estimates are uncertain

The reserves, contingent resources and prospective resources figures contained in this AIF are estimates and no assurance can be given that the indicated level of recovery of SCO will be realized. Reserves, contingent resources and prospective resources may require revision based on actual production experience, further drilling, changes to development plans, changes to regulations and several other factors. Such figures have been determined based upon estimates of yield and recovery factors as well as estimates of bitumen in place. Any estimates presented herein are to some degree uncertain, and classifications of reserves are only attempts to define the degree of uncertainty involved. For these reasons, estimates of the economically recoverable reserves or resources, prepared by different engineers or by the same engineers at different times, may vary. Canadian Oil Sands' actual production, revenues and development and operating expenditures with respect to its reserves, contingent resources and prospective resources figures may vary from the estimates. As well, the estimates of future net revenues are dependent on estimates of future oil prices, capital and operating expenses. Variances to actual costs may be significant. As such, these estimates are subject to changes in the economic environment at the time and variances in future budgets and operating plans.

The estimates of reserves, contingent resources and prospective resources included in the reserves and resources data are calculated in accordance with Canadian practices and may not be directly comparable to practices in other jurisdictions. In addition, the procedures used to estimate reserves from the Syncrude Project are not directly comparable to the procedures used to estimate conventional reserves.

An increase in natural gas prices or shortages in the supply of natural gas could have an adverse effect on Canadian Oil Sands

Natural gas is used in material quantities as a feed stock in the Syncrude Project primarily for the production of hydrogen and to a lesser extent as a fuel for the generation of heat, steam and power. The financial condition and operating results of Canadian Oil Sands is affected by the price and availability of natural gas.

The price of natural gas is subject to variations based on supply and demand for natural gas in North America. Similar to crude oil prices, monthly average natural gas prices also have experienced volatility over the last two years, from a high of approximately AECO \$7.50 per GJ to a low of approximately AECO \$2.00 per GJ. A prolonged period of high natural gas prices or a material increase in natural gas prices could have an adverse effect on the profitability and cash flow from operations of Canadian Oil Sands.

Syncrude's operations use natural gas supplied by an external pipeline operated by a third party. An interruption in this supply of natural gas would have a negative impact on Syncrude's production.

An interruption of the information systems of Syncrude or Canadian Oil Sands could have a material adverse effect on Canadian Oil Sands

The efficient operation of the business of Syncrude and Canadian Oil Sands is dependent on computer hardware and software systems. Information systems are vulnerable to security breaches by computer hackers and cyberterrorists. Syncrude and Canadian Oil Sands rely on industry-accepted security measures and technology to protect their information systems. However, these measures and technology may not adequately prevent security breaches. Any significant interruption of the information systems of Syncrude or Canadian Oil Sands or any significant breach of security could adversely affect our business, financial condition, results of operations and cash flow from operations.

Canadian Oil Sands' insurance may not provide adequate coverage in all circumstances

Syncrude may experience an event causing a loss or interruption of production, such as a fire or explosion at the operating facilities. Although Canadian Oil Sands maintains a risk management program, which includes an insurance component, consisting primarily of business interruption and property insurance, such insurance is unlikely to fully protect against catastrophic events or prolonged shutdowns. Losses beyond the scope of our insurance could have a material adverse effect on our business, financial condition, results of operations and cash flow from operations.

Canadian Oil Sands and Syncrude may face potential unknown liabilities

There may be unknown liabilities assumed by the Corporation through its direct and indirect interests in Syncrude and through its other subsidiaries (including Canadian Arctic), including those associated with prior drilling in Northern Canada as well as environmental issues, Crown royalty issues or tax issues. The discovery of any material unknown liabilities could have an adverse effect on the financial condition of Canadian Oil Sands.

Risks Relating to the Corporation or Common Shares

Dividends may change

Dividends to Shareholders are a function of numerous factors including, but not limited to: the Corporation's financial performance; debt covenants and obligations; working capital requirements; future non-discretionary capital expenditures and future expansion capital expenditure requirements; current and potential future environmental liabilities; tax obligations; the impact of interest rates and/or foreign exchange rates; the growth of the general economy; the price of crude oil and natural gas and the number of Common Shares issued and outstanding. Dividends may be increased, reduced or suspended or eliminated entirely depending on Canadian Oil Sands' operations and the performance of its assets. The market value of Common Shares may deteriorate if the Corporation reduces or eliminates its dividend and that deterioration may be material.

The price of Common Shares experience volatility

The price of Common Shares are volatile. Some of the factors that could affect the price of the Common Shares are quarterly increases or decreases in revenues or cash flow from operations, production levels, operating expenses, changes in dividends made by the Corporation, changes in revenues or other estimates by the investment community, the ability of the Corporation to implement its strategy and speculation in the press or investment community about the Corporation's financial condition or results of operations. Crude oil prices, general market conditions and Canadian, United States or international economic factors and political events unrelated to the performance of the Corporation may also affect the price of Common Shares. For these reasons, investors should not rely on past trends in the price of Common Shares to predict the future price of Common Shares or the Corporation's financial results.

The Corporation's debt service obligations may limit the amount of cash available for dividends

The Corporation and its affiliates may, from time to time, finance a significant portion of their growth (either from acquisitions or capital expenditure additions) and operations through debt. Variations in interest rates and scheduled principal repayments could result in significant changes in the amount required to be applied to service debt. This may result in lower levels of cash available for dividends by the Corporation. Ultimately, subordination agreements or other debt obligations, including the terms of any credit facilities could preclude dividends altogether.

The Corporation cannot provide assurance that it is not a passive foreign investment company for United States federal income tax purposes

While the Corporation believes that it is reasonable to take the position that it is presently not a passive foreign investment company (a "PFIC") for United States federal income tax purposes, we cannot provide assurance that the United States Internal Revenue Service will not take a different view. The Corporation, as the managing partner of COSP, has employees that are actively engaged in managing COSP's investment in Syncrude and also market COSP's share of SCO production. However, if United States authorities view this activity as "passive", then U.S. Holders (as defined below) may be subject to additional taxes and would be subject to additional filing requirements. In addition, PFIC status is fundamentally factual in nature, is determined annually and generally cannot be determined until the close of the taxable year in question.

For the purposes of this AIF, the term "U.S. Holder" means a beneficial owner of Common Shares that is:

- (a) a citizen or individual resident of the United States as determined for United States federal income tax purposes; or
- (b) a corporation or other entity treated as a corporation for United States federal income tax purposes, created or organized in or under the laws of the United States or any State or the District of Columbia; or
- (c) an estate that is subject to United States federal income tax on its income regardless of its source; or
- (d) a trust if a United States court has preliminary supervision over its administration and one or more United States persons have the authority to control all substantial decisions of the trust, or if the trust has a valid election in effect under applicable Treasury Regulations to be treated as a United States person.

If the Corporation does not constitute a "qualified foreign corporation" for United States federal income tax purposes, individual U.S. Holders may be taxed at a higher rate on dividends

Management expects that dividends it pays to non-corporate U.S. Holders (including individual U.S. Holders) will be treated as qualified dividend income eligible for preferential income tax rates if certain holding period and other requirements are met. However, if the Corporation does not constitute a "qualified foreign corporation" for United States federal income tax purposes, and as a result such dividends to non-corporate U.S. Holders do not qualify for a preferential income tax rate, such holders will be subject to tax on such dividends at ordinary income rates.

RESERVES DATA AND OTHER INFORMATION

National Instrument 51-101 *Standards of Disclosure for Oil and Gas Activities* ("NI 51-101") establishes a regime of continuous disclosure for oil and gas companies and includes specific reporting requirements. Canadian Oil Sands' year-end reserves report summarized in this AIF is compliant with NI 51-101.

In conjunction with NI 51-101, the Standing Committee on Reserves Evaluation of the Calgary Chapter of the Society of Petroleum Evaluation Engineers and the Standing Committee on Reserves Definitions of the Canadian Institute of Mining, Metallurgy and Petroleum developed the Canadian Oil and Gas Evaluation Handbook ("COGEH") to serve as the guidelines for conducting reserves evaluations

and reporting the results thereof. Canadian securities regulators require reporting issuers to comply with the COGEH, as amended from time to time.

To assist you in understanding the terminology required by NI 51-101, we are providing the following definitions:

Proved Reserves are those reserves that can be estimated with a high degree of certainty to be recoverable. NI 51-101 further identifies the certainty level for proved reserves as "at least a 90 per cent probability that the quantities actually recovered will equal or exceed the estimated proved reserves".

Proved plus Probable Reserves are those additional reserves that are less certain to be recovered than proved reserves. NI 51-101 defines the certainty level as "at least a 50 per cent probability that the quantities actually recovered will equal or exceed the sum of the estimated proved plus probable reserves." Therefore, under NI 51-101, the proved plus probable reserves represent a "best estimate" or "expected reserves".

Gross Reserves are reserves before deducting Alberta Crown royalty obligations, and **Net Reserves** are reserves after deducting such obligations.

Developed proved reserves correspond to volumes recoverable through installed extraction equipment and infrastructure operational at the time of the reserves estimate. Capital projects required to support the existing production capacity levels are generally considered by GLJ Petroleum Consultants Ltd. ("GLJ") and the industry to be sustaining in nature unless they result in material production growth. While sustaining capital may be significant in terms of the absolute level of expenditure required, the need for sustaining capital is not considered by GLJ to affect the classification of reserves as developed.

All reserves information in this section is based on Canadian Oil Sands' working interest of 36.74 per cent in the Syncrude Joint Venture as at December 31, 2014. Based on an independent engineering evaluation conducted by GLJ effective December 31, 2014 and prepared in accordance with NI 51-101, Canadian Oil Sands had proved plus probable reserves of approximately 1.6 billion barrels. Proved developed producing reserves represent 43 per cent of proved plus probable reserves. Proved non-producing reserves have not been assigned. Canadian Oil Sands currently produces only one product type, namely SCO. For the purposes of the reserve evaluation, the probable reserves in the undeveloped Aurora South leases are currently anticipated to be developed by the early 2020s using the same technologies as those in place at the current developed mines. Additional or alternative technologies may be considered.

Our crude oil reserves quantities and future net revenues were determined by GLJ utilizing GLJ's price forecast as of January 1, 2015. The reserves estimates were constrained to areas where Syncrude currently has approvals to mine. The future net revenues shown below are based on the current Alberta oil sands royalty regulations as modified by the Syncrude Royalty Amending Agreement (See the "Crown Royalties" section on page 25 of this AIF) and are prior to provisions for currency hedging, interest, debt service charges, general and administrative costs, insurance, and mine and upgrader facilities reclamation and closure costs. It should not be assumed that the estimated discounted future net revenues represent the fair market value of the reserves. The effective date of the reserves estimate and revenue projection in this AIF is December 31, 2014.

The estimates of reserves and projections of production were generally prepared using data to December 31, 2014. The GLJ report preparation date is February 5, 2015 and the report is dated February 23, 2015. Canadian Oil Sands provided GLJ with a representation letter confirming that complete and correct information has been provided to GLJ.

Significant Factors or Uncertainties Affecting Reserves and Resources Data

The reserves and resources quantities and future net revenues from reserves set out in this AIF are dependent upon a number of assumptions and estimates. They are also subject to risks and uncertainties regarding crude oil prices, including the realized selling price that Canadian Oil Sands receives, and the value of bitumen determined according to the Alberta Bitumen Valuation Methodology, any impact of announced or potential environmental legislation or sanctions that may be imposed and various other factors outlined in this AIF, including the operational and development cost risks, and the impact that the timing and costs of developing Aurora South and the MLX Project may have. We refer you to the discussion regarding the uncertainty of reserves data and future net revenue estimates under "Risk Factors" on page 35 of this AIF. We also refer you to the "Crown Royalties" section on page 25 of this AIF for a more detailed discussion of the Alberta Crown royalty terms. In addition, the evaluation does not consider the potential impact of Syncrude's research efforts and new technology developments.

Summary of Reserves as at December 31, 2014

Forecast Prices and Costs (1)(2)(3)(4)

Synthetic Crude Oil

	Reserves ⁽³⁾		Before Income Taxes				
	Gross	Net	Future Net Revenue Discounted (\$ millions) ⁽⁵			(5)	
Reserves Category	million bbls	million bbls	0%	5%	10%	15%	20%
Proved Developed Producing	696	605	21,808	12,655	8,188	5,754	4,299
Proved Developed Nonproducing		-	-	-	-	-	-
Total Proved	696	605	21,808	12,655	8,188	5,754	4,299
Probable	913	792	42,238	11,681	4,290	1,992	1,119
Total Proved Plus Probable	1,609	1,397	64,046	24,336	12,478	7,746	5,418

Synthetic Crude Oil

	Reserves ⁽³⁾		After Income Taxes ⁽⁶⁾				
	Gross	Net	Fut	ure Net Rev	enue Discount	ted (\$ million	ns)
Reserves Category	million bbls	million bbls	0%	5%	10%	15%	20%
Proved Developed Producing	696	605	16,540	9,600	6,208	4,358	3,252
Proved Developed Nonproducing		-	-	-	-	-	
Total Proved	696	605	16,540	9,600	6,208	4,358	3,252
Probable	913	792	31,512	8,525	3,004	1,319	699
Total Proved Plus Probable	1,609	1,397	48,052	18,125	9,212	5,677	3,951

Notes:

- (1) COSP accounts for 100 per cent of the gross and net reserves shown; there are no proved undeveloped reserves.
- (2) The estimates of future net revenue values do not represent fair market value.
- (3) Figures may not add correctly due to rounding.
- (4) Proved plus probable reserves are based on SCL's mine plans which generally reflect a total volume to bitumen in place (TV:BIP) of 14 to 1 to the base of the pit wall.
- (5) The before income tax future net revenue for synthetic crude oil discounted at 10 per cent on a \$/bbl (net) basis for each category is as follows:

	<u>\$/bbl</u>
Proved developed producing	\$13.53
Proved developed non-producing	-
Total proved	\$13.53
Probable	\$5.42
Total proved plus probable	\$8.93

(6) Income taxes have been calculated assuming the statutory tax rate of 25% and tax pools available at December 31, 2014 of approximately \$1,800 million is deductible at a 25% per year declining balance. See "Income Tax" on page 43.

Total Future Net Revenue (Undiscounted Forecast Prices and Costs)(1)(2)(3)

(\$ Millions)

						Future		Future
						Net		Net
						Revenues		Revenues
				Capital	Reclamation	Before		After
			Operating	Development	and Closure	Income	Income	Income
Reserves Category	Revenue	Royalties	Costs	Costs	Costs	Taxes	Tax	Taxes
Proved Developed Producing	82,355	11,018	40,584	8,946	-	21,808	5,268	16,540
Proved Developed Nonproducing		-	_	-	-		-	
Total Proved	82,355	11,018	40,584	8,946	-	21,808	5,268	16,540
Total Probable	154,779	21,309	71,277	19,954	-	42,238	10,726	31,512
Total Proved Plus Probable	237,134	32,327	111,861	28,900	-	64,046	15,994	48,052

Notes:

- (1) Figures may not add correctly due to rounding.
- (2) The estimates of future net revenue values do not represent fair market value.
- (3) Reclamation and closure costs were not considered in GLJ's evaluation. Future reclamation and closure costs including estimated costs to reclaim the mines and upgrader site for proved reserves are estimated at \$2,294 million and for proved plus probable reserves at \$3,052 million. See "Reclamation and Closure" on page 43.

Forecast Prices Used in Estimates

The forecast reference prices used in preparing Canadian Oil Sands' reserves data are provided in the table below and are the price forecasts as of January 1, 2015 of GLJ, the independent reserves evaluator of Canadian Oil Sands. The forecast bitumen prices at Syncrude are also provided by GLJ.

Year	Inflation (%)	Exchange Rate (\$US/\$Cdn)	WTI Crude Oil at Cushing Oklahoma (\$US/bbl)	Light, Sweet Crude Oil at Edmonton (40° API, 0.3% S) ("Edmonton Par") (\$Cdn/bbl)	Syncrude SCO at Plant Gate (\$Cdn/bbl)	AECO-C Spot Gas (\$/MMBTU)	Bitumen Price at Syncrude Project ⁽¹⁾ (\$Cdn/bbl)
2015	2.0	0.850	62.50	64.71	71.21	3.31	41.66
2016	2.0	0.875	75.00	80.00	86.50	3.77	57.48
2017	2.0	0.875	80.00	85.71	92.21	4.02	61.69
2018	2.0	0.875	85.00	91.43	97.93	4.27	65.90
2019	2.0	0.875	90.00	97.14	103.64	4.53	70.11
2020	2.0	0.875	95.00	102.86	109.36	4.78	74.31
2021	2.0	0.875	98.54	106.18	112.68	5.03	76.76
2022	2.0	0.875	100.51	108.31	114.81	5.28	78.32
2023	2.0	0.875	102.52	110.47	116.97	5.53	79.91
2024	2.0	0.875	104.57	112.67	119.17	5.71	81.53
2025 +	2.0	0.875	+2.0%/yr	+2.0%/yr	See Note (2)	+2.0%/yr	+2.0%/yr

Notes:

(1) Forecast bitumen prices are used to estimate Crown royalties. Forecast annual bitumen prices at the Syncrude Project are variable but over the life of the project the average price is projected at approximately 70 per cent of Syncrude's SCO plant gate price.

(2) The Syncrude plant gate SCO price is expected to correspond to "Light Sweet Crude Oil at Edmonton" plus a premium of \$6.50 per barrel.

In 2014, Canadian Oil Sands received a weighted average price of \$99.24 per barrel (after crude oil purchases and transportation expense) for SCO.

Reconciliation of Reserves by Principal Product Type Based on Forecast Prices and Costs

The following table sets forth a reconciliation of the changes in our working interest reserve volumes before deducting Alberta Crown royalties as at December 31, 2014 against such reserves as at December 31, 2013 based on the above-noted forecast prices and costs assumptions:

Total Oil Reserves
Synthetic Crude Oil (Gross)

	Synthetic Crude Oli (Gross)				
	•		Proved Plus		
	Proved	Probable	Probable		
	(million bbl)	(million bbl)	(million bbl)		
At December 31, 2013	735	923	1,658		
Technical Revisions	(4)	(10)	(14)		
Production	(35)		(35)		
At December 31, 2014	696	913	1,609		

Currently only one product type, SCO, is being produced. For the purposes of the reserve evaluation, Aurora South is assumed to be developed utilizing naphthenic froth treatment with bitumen volumes used to feed the upgrader to produce SCO. Canadian Oil Sands together with the Syncrude Participants continue to work on development plans for the Aurora South leases and the development basis may be different than that assumed herein.

The probable reserves primarily reflect development of Aurora South, as well as improvements to both extraction recovery and upgrading yield.

Undeveloped Reserves by Principal Product Type Based on Forecast Prices and Costs

The following table sets forth a summary of our undeveloped working interest SCO reserves that were first attributed in each of the most recent three financial years and, in the aggregate, before that time:

Undeveloped Synthetic Crude Oil (Million Barrels)

	Pro	Proved		bable
	*First Attributed	Total at Year-end	*First Attributed	Total at Year-end
Prior	-	-	805	805
2012	-	-	-	796
2013	-	-	-	812
2014	-	-	-	812

^{* &}quot;First Attributed" refers to reserves first attributed at year-end of the corresponding fiscal year.

The probable undeveloped reserves relate solely to the Aurora South leases. The leases have conditional regulatory approvals in place and a relatively high drill density. The timing and the development basis will be driven by Syncrude Participant approval, market expectations for light/heavy oil price differentials, upgrader demand and the productive capacity associated with currently developed

mine areas including the impact of the proposed development of the resources relating to the MLX Project. The Aurora South leases are classified as probable rather than proved in view of the significance of the associated development capital, the uncertainty that major capital spending will commence within the next several years, the development assumption that Aurora South will be needed to sustain bitumen feed to the upgrader to produce SCO and the requirement for Syncrude Participants approval. If the MLX Project is approved, it is likely that the MLX Project would begin development late this decade and the development of Aurora South would be deferred. If the development of Aurora South were deferred, its probable reserves would likely be reclassified as contingent resources and the contingent resources indicated for the MLX Project would likely be reclassified as probable reserves.

Future Development Costs

The following table sets forth the future development costs associated with the development of our reserves as set forth in the GLJ report. Development costs are expected to be funded from cash flow from operations, thus the cost of funding is not expected to affect the reserve balances or estimated future net revenues.

	Total Proved Estimated Using Forecast Prices and Costs (\$ millions)	Total Proved Plus Probable Estimated Using Forecast Prices and Costs (\$ millions)
2015	538	553
2016	553	578
2017	559	614
2018	478	579
2019	419	579
Remainder	6,399	25,997
Total for all years undiscounted	\$ 8,946	\$ 28,900
Total for all years discounted at 10% per year	\$ 4,001	\$ 7,675

Development costs include capital expenditures and development expenses related to proved plus probable reserves.

Other Oil and Gas Information

Costs Incurred

The following table sets forth costs incurred by Canadian Oil Sands for the year ended December 31, 2014:

1 ·	quisition Costs		
(\$millions)		Exploration Costs	Development Costs
Proved Properties	Unproved Properties	(\$ millions)	(\$ millions)
Nil	Nil	Nil	\$898

Reclamation and Closure

Canadian Oil Sands has reclamation and closure obligations relating to the mine sites, the utilities plants, extraction plants, and upgrading complex. Canadian Oil Sands estimates that future reclamation and closure costs, net of salvage, on an undiscounted current cost basis to amount to \$2,294 million (\$359 million at a 10 per cent discount rate) for proved reserves and \$3,052 million (\$506 million at a 10 per cent discount rate) for proved plus probable reserves. These estimates are based on prevailing industry conditions, regulatory requirements and past experience.

Our share of the present value of reclamation and closure costs that require recognition in our financial statements at December 31, 2014, which incorporates a 2.25% discount rate for accounting purposes, was \$1,219 million. We estimate our share of these costs over the next three years to be approximately \$53 million. These liabilities relate to our 36.74 per cent working interest at December 31, 2014 in Syncrude's future reclamation and closure costs for Mildred Lake (which includes the Base, North and MLX Project mines) and Aurora North mines and related facilities (which includes the Mildred Lake upgrader), but exclude Aurora South as no disturbance has yet occurred on those leases. GLJ has not deducted reclamation and closure costs in estimating the future net revenue in the GLJ reserve report.

Income Tax

The future net revenue calculations include a provision for income taxes determined using the combined federal and provincial statutory corporate tax rate in Alberta of 25%. The calculation assumes that approximately \$1,800 million of tax pools were available at December 31, 2014, all of which are deductible at a 25% per year declining balance basis. All future development costs are added to the 25% per year declining balance pools. The after-tax net present value reflects the tax burden on the properties on a standalone basis. It does not consider the business entity level tax situation, or tax planning which may be significantly different. Canadian Oil Sands expects to pay income tax in 2015.

Crown Royalties

The "Crown Royalties" section on page 25 of this AIF discusses the major developments with respect to the Syncrude Project's Alberta Crown royalty terms. Please refer to the "Crown Royalties" section of this AIF for a detailed discussion of the Alberta Crown Royalty terms.

Information presented in this AIF incorporate these royalty terms in the estimates. The reserves and future net revenues utilize GLJ's forecast Syncrude bitumen price summarized in the table on page 40. Over the project life, this is forecast to be approximately 70 per cent of forecast Syncrude SCO plant gate prices. Syncrude's Alberta Crown royalties are highly sensitive to the deemed price of bitumen. Over the past five years, estimated average yearly prices for Syncrude bitumen using adjustments for quality, location and diluent consistent with the Alberta Bitumen Valuation Methodology have ranged from 59 per cent to 72 per cent of Syncrude's SCO plant gate prices.

In determining Alberta Crown royalties, GLJ's December 31, 2014 reserve evaluation assumes that 87 per cent of future development costs and 80 per cent of operating costs are related to the development and production of bitumen.

Production Estimates

GLJ's forecast of Canadian Oil Sands' production of SCO from the Syncrude Joint Venture for 2015 based on the information known at December 31, 2014 using forecast prices is presented below:

	Synthetic Crude Oil				
	(million	s of barrels)			
Reserves Category	Gross	Net After Royalty			
Proved developed producing	35.7	33.2			
Total proved	35.7	33.2			
Total probable	1.8	1.8			
Total proved plus probable	37.5	35.0			

Production History

The following table sets forth certain information in respect of production, product prices received, operating expenses, royalties and netbacks received by the Corporation for each quarter of its most recently completed financial year.

	Quarter 1	Quarter 2	Quarter 3	Quarter 4	Year
Average Daily Sales of SCO (bbls/d) ⁽¹⁾	105,283	77,064	87,787	108,139	94,557
Net Realized SCO Selling Price	105.73	112.04	102.58	81.32	99.24
Operating Expenses	(46.91)	(59.64)	(47.73)	(44.04)	(48.86)
Royalties	(6.13)	(5.78)	(7.68)	(6.02)	(6.39)
Netback	52.69	46.62	47.17	31.26	43.99

Note:

Reserve Life Index

Canadian Oil Sands' estimated reserve life index using reserves prepared by GLJ and based on Canadian Oil Sands' January 29, 2015 guidance of approximately 103 million barrels per year of Syncrude production (37.8 million barrels net to Canadian Oil Sands) is as follows:

	(Millions of barrels)	Index (Years)
Total Proved Reserves	696	18
Proved Plus Probable Reserves	1,609	43

Resources

In addition to the reserve definitions provided on page 38 of this AIF, we are providing the following definitions to assist you in understanding the terminology used in the following discussion of "Resources":

⁽¹⁾ The average daily volumes reported for 2014 represent Canadian Oil Sands' average daily sales, which differ from its average daily production volumes primarily due to changes in in-transit pipeline volumes.

Contingent Resources are those quantities of petroleum estimated, as of a given date, to be potentially recoverable from known accumulations using established technology or technology under development, but which are not currently considered to be commercially recoverable due to one or more contingencies.

Prospective Resources are those quantities of petroleum estimated, as of a given date, to be potentially recoverable from undiscovered accumulations by application of future development projects. Prospective resources have both an associated chance of discovery and a chance of development.

Best Estimate is a term used to describe an uncertainty category for resources estimates referring to the best estimate of the quantity that will actually be recovered. It is equally likely that the actual remaining quantities recovered will be greater or less than the "best estimate". The best estimate of contingent and prospective resources is prepared independent of the risks associated with achieving commercial production.

See page 11 of this AIF for an outline of the leases held by the Syncrude Joint Venture, which total about 251,000 acres of which approximately 130,000 acres relates to leases with no attributed reserves. The Corporation's properties with no attributed reserves are geographically concentrated around existing Syncrude operations. Based upon independent evaluations conducted by GLJ effective December 31, 2014, the gross proved plus probable reserves and best estimates of other resource classes are as follows:

	Syncrude		
(billions of barrels of SCO, gross)	Project	$\mathbf{COS}^{(1)}$	
Proved plus probable reserves	4.4	1.6	
Contingent resources – best estimate	4.6	1.7	
Prospective resources – best estimate	1.1	0.4	

Note:

(1) Based on the Corporation's indirect 36.74 per cent working interest in the leases.

Contingent Resources

The contingent resources are primarily associated with separate mine pits. The contingent resources do not generally have any technical contingencies that would prevent them from being classified as reserves. Specifically, the contingent resources assume the application of the same technologies as those in place at the current proved developed mines and the production of SCO. GLJ has not assessed the contingent resources for economic viability. However, the pit design assumptions utilized in preparing the estimates are within the ranges currently being considered by industry in applications for regulatory approval of comparable commercial surface mining developments and are also consistent with those utilized in the evaluation of the probable reserves assigned for the Aurora South leases. Therefore, Canadian Oil Sands considers the contingent resources to be economically viable under similar oil prices and operating conditions as considered in the reserve evaluation. However, there is uncertainty that it will be commercially viable to produce any portion of the contingent resources, including those discussed below.

There are non-technical contingencies that prevent the classification of the contingent resources as reserves. The contingent resources generally represent separate pits that are not currently planned to be developed within the next 10 years, and for which regulatory approvals have not yet been granted. A commitment on the part of the Syncrude Participants to accelerate the development of these resources and regulatory approval is necessary before these resources would be considered by GLJ for reserves

classification. To the extent the Syncrude Participants have not approved development of any of the contingent resources, any decision to develop may reflect a different planning basis than utilized in preparing the estimates.

During 2012, Canadian Oil Sands announced Syncrude's intention to pursue the development of the MLX Project and in 2014, Syncrude submitted an application for its development to the AER. The MLX Project is the extension of existing Mildred Lake mining operations to both the west and east in order to access approximately 200 million barrels of best estimate SCO contingent resources, net to Canadian Oil Sands. The MLX contingent resource estimates are based on pre-development studies, utilize existing Syncrude technologies and incorporate a preliminary development cost estimate of \$3.0 billion (\$1.1 billion Canadian Oil Sands share) per the AER application. Pending regulatory and Syncrude Participant approval, development spending on the MLX Project would be anticipated to commence late this decade with commercial production anticipated by around 2023. The MLX Project is expected to extend the life of the existing mining operations at Mildred Lake by about a decade. If the MLX Project is approved, it is likely that the development of Aurora South would be deferred and its probable reserves would likely be reclassified as contingent resources and the contingent resources indicated for the MLX Project would likely be classified as probable reserves.

Prospective Resources

Prospective resources have significant additional risks relative to contingent resources. They are associated with specific areas within the Syncrude leases where existing well control is not sufficient, and it is believed that additional drilling could either result in the movement of these areas to contingent resources or their elimination from the assumed planning basis. Drilling within the areas of this continuous-type deposit that have been classified by GLJ as prospective is relatively exploratory at this point in time. GLJ's best estimate of prospective resources corresponds to 50 per cent of their modeled estimate and hence makes some adjustment for uncertainty in the model estimates. Nevertheless, there is no certainty that any portion of the prospective resources will be discovered. Furthermore, if discovered, there is no certainty that it will be commercially viable to produce any portion of the prospective resources. As well, certain portions of the prospective resources are on lands (a portion of Leases 29 and 31) that are subject to an option held by third parties. During the second quarter of 2014, the third parties exercised their option to acquire those portions of Leases 29 and 31. These option portions contain about 300 million barrels of Canadian Oil Sands' prospective resources. The option exercises have certain conditions and restrictions, including the intent of limiting the option to only non-mineable resources. As of the date of this AIF, the parties have not settled on the forms of transfer documents that in the opinion of the Corporation satisfy these conditions and restrictions.

Contingent and prospective resources generally reflect similar design assumptions to those used in the reserves estimates. During 2014, Canadian Oil Sands' best estimate contingent resources decreased by approximately 200 million barrels as a result of new technical evaluation requirements under COGEH and Canadian Oil Sands' best estimate prospective resources decreased by approximately 200 million barrels as a result of refining the geological interpretation.

For additional risks and uncertainties regarding resources see the discussion regarding the uncertainty of reserves and resources data under "Risk Factors" on page 35 of this AIF.

DIVIDENDS

Dividend payments are determined on a quarterly basis by the Board of Directors in the context of current and expected crude oil prices, economic conditions, Syncrude's operating performance, and the Corporation's capacity to finance operating and investing obligations. Dividend levels are established with the intent of absorbing short-term market volatility over several quarters while maintaining a strong balance sheet to reduce exposure to potential oil price declines, cost increases or major operational upsets.

See the discussion regarding the volatility and lack of certainty on dividends under "Risk Factors" on page 36 of this AIF.

Dividend History

Payment Date	Amount per Common Share
February 27, 2015	\$0.05
November 28, 2014	\$0.35
August 29, 2014	\$0.35
May 30, 2014	\$0.35
February 28, 2014	\$0.35
November 29, 2013	\$0.35
August 30, 2013	\$0.35
May 31, 2013	\$0.35
February 28, 2013	\$0.35
November 30, 2012	\$0.35
August 31, 2012	\$0.35
May 31, 2012	\$0.35
February 29, 2012	\$0.30

DESCRIPTION OF CAPITAL STRUCTURE

General Description

The Corporation is authorized to issue an unlimited number of Common Shares and up to a maximum of 10,000,000 preferred shares, issuable in series. The holders of Common Shares are entitled to receive notice of and to attend all meetings of shareholders and vote at any such meeting on the basis of one vote for each Common Share held. As no preferred shares are issued and outstanding, the holders of Common Shares are entitled to receive any dividend declared by the Board of Directors and to receive the remaining property of the Corporation on a liquidation, dissolution or winding-up of the Corporation, whether voluntary or involuntary, or on any other return of capital or distribution of assets of the Corporation among its shareholders for the purpose of winding up its affairs. As at December 31, 2014, an aggregate of 484,610,399 Common Shares were issued and outstanding.

Shareholder Rights Plan

A shareholder rights plan (the "Rights Plan") for the Corporation was approved by Shareholders at the annual and special meeting of Shareholders held on April 29, 2010 and reconfirmed by Shareholders at the annual and special meeting of Shareholders held on April 30, 2013. The Rights Plan must be reconfirmed by more than 50 per cent of the votes cast at the annual and special meeting of Shareholders in 2016. The Rights Plan was implemented on December 31, 2010.

The primary objective of the Rights Plan is to provide the Board of Directors with sufficient time to explore and develop alternatives for maximizing Shareholder value if a take-over bid is made for the Voting Shares (defined as the Common Shares and any other shares that the Corporation may issue that carry voting rights) and to provide every Shareholder with an equal opportunity to participate in such a bid. The Rights Plan encourages a potential acquiror to proceed either by way of a Permitted Bid (as defined in the Rights Plan), which requires the take-over bid to satisfy certain minimum standards designed to promote fairness, or with the concurrence of the Board. Shareholders are advised that the Rights Plan may preclude their consideration or acceptance of offers which are inadequate and do not meet the requirements of a Permitted Bid.

The effective date of the Rights Plan is December 31, 2010 and such Rights Plan has a nine year term. On December 31, 2010, one right (a "Right") was issued and attached to each Common Share then outstanding and one right will also be issued and attach to each Common Share subsequently issued.

The Rights will separate from the Common Shares and will be exercisable eight trading days (the "Separation Time") after a person (an "Acquiring Person") acquires 20 per cent or more of, or commences or announces a take-over bid for, the outstanding Voting Shares, other than by an acquisition pursuant to a Permitted Bid or a Competing Permitted Bid (in each case, as described below). The acquisition by an Acquiring Person of 20 per cent or more of the Voting Shares is referred to as a "Flip-in Event". When a Flip-in Event occurs each Right (except for Rights beneficially owned by an Acquiring Person or certain transferees of an Acquiring Person, which Rights will become void) becomes a right to purchase from the Corporation, upon exercise thereof in accordance with the terms of the Rights Plan, that number of Common Shares having an aggregate market price on the date of consummation or occurrence of such Flip-in Event equal to twice the exercise price (the "Exercise Price") for an amount in cash equal to the Exercise Price (such right to be subject to adjustment in accordance with the Rights Plan).

Any Rights held by an Acquiring Person will become void upon the occurrence of a Flip-in Event. Accordingly, any take-over bid other than a Permitted Bid or a Competing Permitted Bid would be prohibitively expensive for the Acquiring Person. The Rights Plan is therefore designed to require any person interested in acquiring 20 per cent or more of the Voting Shares of the Corporation to do so by way of a Permitted Bid or a Competing Permitted Bid or to make an offer which the Board considers to represent the full value of the Voting Shares.

The issue of the Rights is not initially dilutive. However, upon a Flip-in Event occurring and the Rights separating from the Common Shares and being exercised, holders of Rights not exercising their Rights may suffer substantial dilution.

Prior to the separation of the Rights from the Common Shares, the Rights are evidenced by a legend imprinted on certificates for Common Shares issued from and after the effective date of the Rights Plan and are not to be transferable separately from the Common Shares. From and after the separation of the Rights from the Common Shares, the Rights will be evidenced by Rights certificates which will be transferable separately from the Common Shares.

The requirements for a Permitted Bid include the following:

- (a) the take-over bid must be made by way of a take-over bid circular;
- (b) the take-over bid must be made to all holders of Voting Shares other than the bidder;
- (c) the take-over bid must be outstanding for a minimum period of 60 days and Voting Shares tendered pursuant to the take-over bid may not be taken up prior to the expiry of the 60 day period and only if at such time more than 50 per cent of the Voting Shares held by the shareholders, other than the bidder, its affiliates and persons acting jointly or in concert and certain other persons (the "Independent Shareholders"), have been tendered to the take-over bid and not withdrawn;
- (d) the Voting Shares deposited pursuant to the bid may be withdrawn until taken up and paid for; and
- (e) if more than 50 per cent of the Voting Shares held by Independent Shareholders are tendered pursuant to the takeover bid within the 60 day period, the bidder must make a public announcement of that fact and the take-over bid must remain open for deposits of Voting Shares for an additional 10 business days from the date of such public announcement.

The Rights Plan allows for a competing Permitted Bid (a "Competing Permitted Bid") to be made while a Permitted Bid is in existence. A Competing Permitted Bid must satisfy all of the requirements of a Permitted Bid except that it may expire on the same day as the Permitted Bid, subject to the requirement that it be outstanding for a minimum period of 35 days.

The Board, acting in good faith, may, prior to the occurrence of a Flip-in Event, waive the application of the Rights Plan to a particular Flip-in Event (an "Exempt Acquisition") where the take-over bid is made by way of a take-over bid circular to all shareholders. Where the Board exercises the waiver power for one take-over bid, the waiver will also apply to any other take-over bid for the Corporation made by way of a take-over bid circular to all shareholders prior to the expiry of any other bid for which the Rights Plan has been waived. The Board may also waive the application of the Rights Plan if a person becomes an Acquiring Person by inadvertence or reduces its beneficial ownership such that it is no longer an Acquiring Person.

The Board, with the approval of the majority of votes cast by Shareholders (or the holders of the Rights if the Rights have separated from the Common Shares) voting in person and by proxy, at a meeting duly called for that purpose, may redeem all of the then outstanding Rights at \$0.00001 per Right as adjusted by the terms of the Rights Plan. Rights may also be redeemed by the Board without such approval following completion of a Permitted Bid, Competing Permitted Bid or Exempt Acquisition.

The Board may amend the Rights Plan with the approval of a majority of votes cast by Shareholders (or the holders of the Rights if the Rights have separated from the Common Shares) voting in person and by proxy at a meeting duly called for that purpose. The Board, without such approval, may correct clerical or typographical errors and, subject to the subsequent approval as noted above at the next meeting of the Shareholders (or holders of Rights, as the case may be), may make amendments to the Rights Plan to maintain its validity due to changes in applicable legislation.

Investment managers (for fully managed accounts), mutual funds and their managers, trust companies (acting in their capacities as trustees and administrators), statutory bodies whose business includes the management of funds, administrators of registered pension plans and crown agents acquiring 20 per cent or more of the Voting Shares are exempted from triggering a Flip-in Event, provided that they are not making, or are not part of a group making, a take-over bid.

Ratings

As at February 24, 2015, the debt securities of the Corporation were rated BBB- with a negative outlook by S&P, Baa2 with a negative outlook by Moody's and BBB with a stable trend by Dominion Bond Rating Service ("DBRS"). DBRS has informed us that it will be updating its trend to negative from stable, with no change to its rating. The Corporation has requested ratings from S&P and Moody's, but it has not asked for nor reviewed the basis for the rating from DBRS.

Moody's credit ratings are on a long term debt rating scale that ranges from Aaa to C, which represents the range from highest to lowest quality of such securities rated. A rating of Baa2 is within the fourth highest of nine categories and, according to the Moody's rating system, obligations rated Baa are subject to moderate credit risk. They are considered medium-grade and as such may possess certain speculative characteristics. Moody's appends numerical modifiers 1, 2 and 3 to each generic rating classification from Aa through Caa in its corporate bond rating system. The modifier 1 indicates that the issue ranks in the higher end of its generic rating category, the modifier 2 indicates mid-range ranking and the modifier 3 indicates a ranking in the lower end of its generic rating category. A negative outlook indicates a higher likelihood of a rating change over the medium term. The time between the assignment of a new rating outlook and a subsequent rating action has historically varied widely, depending upon the pace of new credit developments which materially affect the issuer's credit profile.

S&P's credit ratings are on a long term debt rating scale that ranges from AAA to D, which represents the range from highest to lowest quality of such securities rated. A rating of BBB- is within the fourth highest of ten categories and, according to the S&P rating system, an obligor rated BBB- has adequate capacity to meet its financial commitments. However, adverse economic conditions or changing circumstances are more likely to lead to a weakened capacity of the obligor to meet its financial commitments. The ratings from AA to CCC may be modified by the addition of a plus (+) or minus (-) sign to show relative standing within the major rating categories. An S&P rating outlook assesses the potential direction of a long-term credit rating over the medium term (typically six months to two years). A negative outlook means that a rating may be lowered, but is not necessarily a precursor of a rating change.

DBRS' credit ratings are on a long term debt rating scale that ranges from AAA to D, which represents the range from highest to lowest quality of such securities rated. A rating of BBB is within the fourth highest of ten categories and, according to the DBRS rating system, an obligation rated BBB exhibits adequate credit qualities and the capacity for the payment of financial obligations is acceptable. However, the obligor may be vulnerable to future events. The ratings from AA to C may be modified by the addition of a "high" or "low" subcategory to show relative standing within the major rating categories. A DBRS rating trend indicates the direction in which DBRS considers the rating is headed should present tendencies continue, or in some cases, unless challenges are addressed. A positive or negative trend is not an indication that a rating change is imminent. Generally, the conditions that lead to the assignment of a negative or positive trend are resolved within a twelve month period.

Credit ratings are intended to provide an independent measure of the credit quality of an issuer of securities. The credit ratings mentioned herein are not a recommendation to purchase, hold or sell securities of the Corporation and do not comment as to market price or suitability for a particular investor. The Corporation cannot assure investors that any rating will remain in effect for any given period of time or that any rating will not be revised or withdrawn entirely by a rating agency in the future if in its judgment circumstances so warrant and, if any such rating is so revised or withdrawn, the Corporation is not under any obligation to update this AIF.

The Corporation pays S&P and Moody's an annual fee for the credit ratings that they prescribe to the debt securities of the Corporation. In addition, in the last two years, the Corporation has paid fees to

S&P and Moody's in connection with the credit ratings that they provided for the 2013 Medium Term Notes.

The Corporation has not made any payments to DBRS as the Corporation has not asked for nor reviewed the basis for the rating from DBRS.

MARKET FOR SECURITIES

Price Range and Trading Volumes of Common Shares

The Common Shares are listed for trading on the TSX and trade under the symbol "COS".

The table below sets out the price ranges and volumes traded on the TSX, as reported by Bloomberg, for the Common Shares during 2014 and January 2015.

Month	High (\$)	Low (\$)	Close (\$)	Volume Traded
				25.226.017
January	20.59	19.64	20.02	25,236,017
February	21.59	19.78	21.11	32,786,019
March	23.39	21.02	23.19	29,663,124
April	24.46	22.47	23.76	32,204,005
May	23.49	22.31	22.81	29,769,598
June	24.68	22.58	24.18	24,140,542
July	24.37	22.84	23.29	21,159,354
August	23.71	22.72	23.42	28,207,459
September	23.32	20.15	20.66	32,288,510
October	20.74	16.89	17.66	57,108,083
November	18.10	14.26	14.54	48,245,565
December	14.56	8.20	10.42	115,434,843
January 2015	10.55	6.01	7.85	117,453,072

Note 14 *Share Based Compensation* of the audited consolidated annual financial statements of Canadian Oil Sands for the year ended December 31, 2014 is incorporated by reference into this AIF and the annual financial statements are available on SEDAR at www.sedar.com.

DIRECTORS AND OFFICERS

Directors

As at February 24, 2015, the directors of the Corporation are as set forth below. The Corporation's articles provide that the Corporation must have a minimum of three and a maximum of fifteen directors. The Corporation's directors are elected annually by the Shareholders. In addition, the Board may appoint from time to time one or more directors within the limits provided in the ABCA.

The following are the names, the province and country of residence of each director of the Corporation, their positions with the Corporation, their principal occupations within the past five years and the year in which each first became a director of the Corporation.

Name and Province and Country of Residence Position Held and Principal Occupation		Year First Became a Director ⁽¹⁾	
IAN A. BOURNE ⁽²⁾⁽³⁾ Alberta, Canada	Corporate Director; Chairman, Ballard Power Systems Inc. (alternative energy); Chairman, SNC-Lavalin (infrastructure)	2007	
GERALD W. GRANDEY ⁽²⁾⁽³⁾ Saskatchewan, Canada	Corporate Director	2011	
ARTHUR N. KORPACH ⁽²⁾⁽⁴⁾ Alberta, Canada	Corporate Director	2013	
RYAN M. KUBIK Alberta, Canada	President and Chief Executive Officer, Canadian Oil Sands Limited	2014	
DONALD J. LOWRY Alberta, Canada	Chairman, Canadian Oil Sands Limited; Corporate Director	2007	
SARAH E. RAISS ⁽³⁾ Alberta, Canada	Corporate Director	2012	
JOHN K. READ ⁽⁴⁾ Alberta, Canada	Corporate Director, President, John K. Read Investments Ltd. (private company)	2010	
BRANT G. SANGSTER ⁽⁴⁾ Alberta, Canada	Corporate Director	2006	
C.E. (CHUCK) SHULTZ ⁽⁴⁾ Alberta, Canada	Corporate Director; Chairman and CEO of Dauntless Energy (private company)	1996	
WESLEY R. TWISS ⁽²⁾⁽⁴⁾ Alberta, Canada	Corporate Director	2001	
JOHN B. ZAOZIRNY, Q.C. ⁽³⁾ Alberta, Canada	Corporate Director; Vice Chairman, Canaccord Genuity Corporation (investment firm); Chairman, Pengrowth Energy Corporation (energy)	1996	

Notes:

- (1) All of the directors of the Corporation have been elected to hold office until the next annual meeting of Shareholders or until their successors are duly elected or appointed, unless their office is earlier vacated.
- (2) Member of the Audit Committee.
- (3) Member of the Corporate Governance and Compensation Committee.
- (4) Member of the Reserves, Marketing Operations and Environmental, Health & Safety Committee.

Each of the directors listed above has been engaged in the occupation set forth in the above table or similar occupations with the same employer for the last five years except: Mr. Kubik who was the Chief Financial Officer of the Corporation from April, 2007 to December, 2013; Mr. Lowry, who was the President and Chief Executive Officer of EPCOR Utilities Inc. from 1998 to 2013; Mr. Grandey who was the Chief Executive Officer of Cameco Corporation from 2003 to June 2011; Mr. Korpach who was the Vice Chairman of Investment Banking at CIBC World Markets Inc. from January 2006 to May 2012; and Ms. Raiss who, from 2000 to 2011, was Executive Vice President for TransCanada Corporation.

Officers

The following table identifies each of the officers of the Corporation, as at February 24, 2015, their jurisdiction of residence, their current office, and their principal occupations for the five-year period preceding December 31, 2014.

Name and Province and Country of Residence	Current Office	Five Year History of Principal Occupations
RYAN M. KUBIK Alberta, Canada	President and Chief Executive Officer	President and Chief Executive Officer of the Corporation since January, 2014; prior thereto, Chief Financial Officer of the Corporation from April, 2007 to December, 2013
ROBERT P. DAWSON Alberta, Canada	Chief Financial Officer	Chief Financial Officer of the Corporation since January, 2014; prior thereto, Vice President, Finance of the Corporation from January, 2011 to December, 2013; prior thereto, Treasurer of the Corporation from May, 2007 to December, 2010
TRUDY M. CURRAN Alberta, Canada	Senior Vice President, General Counsel and Corporate Secretary	Senior Vice President, General Counsel and Corporate Secretary of the Corporation since December, 2011; prior thereto, General Counsel and Corporate Secretary of the Corporation from September 2002 to November, 2011
DARREN K. HARDY Alberta, Canada	Senior Vice President, Operations	Senior Vice President, Operations of the Corporation since September, 2011; prior thereto Vice President, Operations of the Corporation from September, 2008 to August, 2011
SCOTT GREENSHIELDS Alberta, Canada	Vice President, Tax, Controller and Special Projects	Vice President Tax, Controller and Special Projects of the Corporation since June 2014; prior thereto Director, Tax and Special Projects of the Corporation from May 2012 to May 2014; prior thereto Chief Financial Officer of Molopo Energy Ltd. from March 2011 to August 2011; prior thereto Chief Financial Officer and Vice President Finance of Molopo Energy Canada Ltd. from March 2010 to February 2011;
PHILIP D. BIRKBY Alberta, Canada	Treasurer	Treasurer of the Corporation since May 1, 2014; prior thereto Controller of the Corporation from May, 2010 to May, 2014; prior thereto Director, Finance Services, Suncor Energy Inc. from August, 2009 to May, 2010;
SIREN FISEKCI Alberta, Canada	Vice President, Investor and Corporate Relations	Vice President, Investor and Corporate Relations of the Corporation since January, 2010;
ADRIENNE NICKERSON Alberta, Canada	Vice President, Operations	Vice President, Operations of the Corporation since January, 2013; prior thereto Director, Operations of the Corporation from September, 2010 to December, 2012; prior thereto independent consultant from November, 2009 to August, 2010;
DAVID J. SIRRS Alberta, Canada	Vice President, Marketing	Vice President, Marketing of the Corporation since January, 2011; prior thereto, Director, Marketing of the Corporation from February 2006 to December, 2010
SCOTT W. ARNOLD Alberta, Canada	Director, Investor and Corporate Relations	Director, Investor and Corporation Relations of the Corporation since July 2014; prior thereto Director, Sustainability and External Relations of the Corporation from January, 2011 to June 2014; prior thereto Sustainability Officer of the Corporation from February, 2010 to December, 2010; prior thereto Assistant Treasurer of the Corporation from January, 2007 to February, 2010

Security Holdings

As of February 24, 2015, to the knowledge of the Corporation, the directors and officers of the Corporation, as a group, beneficially own, control or direct, directly or indirectly, 665,493 Common Shares, representing less than one per cent of the issued and outstanding Common Shares.

Cease Trade Orders, Bankruptcies, Penalties or Sanctions

Mr. Read resigned as a director of Oilsands Quest Inc. ("Quest") on September 6, 2011. On November 29, 2011, Quest filed for creditor protection proceedings under the *Companies' Creditors Arrangement Act* (Canada) (the "CCAA") and obtained an order from the Alberta Court of Queen's Bench

to start proceedings. Quest filed for Chapter 15 protection in a United States bankruptcy court in February 2012. The NYSE MKT LLC (the "NYSE MKT") halted trading in the common shares of Quest when Quest started creditor protection proceedings under the CCAA and, on June 1, 2012, delisted Quest from the NYSE MKT for failure to meet the continued listing requirements of the NYSE MKT. Quest has sold all of its assets.

On February 24, 2011, a putative class action complaint (the "Original Complaint") was filed in the United States District Court for the Southern District of New York (the "New York Court") against Quest and certain current and former officers of Quest, including Mr. Read, on behalf of investors who purchased or sold Quest's securities between August 14, 2006 and July 14, 2009, alleging claims of securities fraud under Section 10(b) of the Securities Exchange Act of 1934 and Rule 10b-5 promulgated thereunder, and control person liability for such fraud under Section 20(a) of the same act, arising out of Quest's accounting for its acquisition of an interest in Oilsands Quest Sask Inc. in August 2006. On May 27, 2011, the plaintiffs in that putative class action filed an amended complaint (the "Amended Complaint") alleging the same legal causes of action but made the following changes from the Original Complaint: a) expanded the putative class period so that it ran from March 20, 2006 to January 13, 2011; b) named as additional defendants eight individuals who were current or former directors of Quest, as well as two additional corporate defendants, McDaniel & Associates Consultants Ltd. and TD Securities, Inc.; and c) based the claimed fraud on a new theory that Quest overstated the value of its mineral rights as a result of misstatements about, among other things, the potential for extracting bitumen from oil sands lands for which Quest had exploration and development permits. The Amended Complaint sought unspecified damages. In December 2012, the parties entered into a settlement agreement which was approved by the New York Court in August 2013.

AUDIT COMMITTEE INFORMATION

Audit Committee Charter

The terms of reference for the Audit Committee are available on the Corporation's website at www.cdnoilsands.com/about-COS/governance/terms-of-reference and under the Corporation's profile on SEDAR at www.sedar.com. These terms of reference as at February 24, 2015 are attached hereto as Schedule "A".

Audit Committee Composition

The Audit Committee is comprised of the members listed below. The Board has determined that each member of the Audit Committee is an "independent" director and is "financially literate" under applicable securities laws. In considering criteria for the determination of financial literacy, the Board of Directors considered the member's ability to read and understand a balance sheet, an income statement and a cash flow statement of a public company and to understand the accounting principles used by Canadian Oil Sands to prepare its financial statements, to assess the general application of the accounting principles used to prepare such financial statements in connection with the accounting for estimates, accruals and provisions, the member's past experience in preparing, auditing, analyzing or evaluating financial statements that present a breadth and level of complexity of issues that can reasonably be expected to be raised by Canadian Oil Sands' financial statements and the member's understanding of internal controls and procedures for financial reporting. Beside each member's name is such person's education and experience relevant to such member's performance as an Audit Committee member.

Name

Wesley R. Twiss (Chair)

Ian A. Bourne

Gerald W. Grandey

Arthur N. Korpach

Mr. Twiss has extensive experience in the oil and gas industry, including more than 10 years as chief financial officer of large public oil and gas companies which held or managed an interest in the Syncrude Joint Venture. He has experience in accounting and internal controls, corporate finance and capital markets and corporate governance. Mr. Twiss has a Bachelor of Applied Science degree in Chemical Engineering from the University of Toronto and an MBA from the University of Western Ontario and he is a member of Professional Engineers Ontario. He is a member of the Institute of Corporate Directors ("ICD"). He has completed the ICD Corporate Governance College Director Education Program and has received the ICD.D. designation. From 2011 to 2014, Mr. Twiss was on the Financial Advisory Committee of the Alberta Securities Commission.

Mr. Bourne has extensive experience in the areas of risk management and finance, information technology, power generation, manufacturing operations, compensation polices, practices and programs and corporate governance. Mr. Bourne has acted in various director capacities for a number of public entities. He is currently the Chair of Ballard Power Systems Inc., a board member of the Canada Pension Plan Investment Board, a board member and Chair of SNC Lavalin Group Inc. and a director of Wajax Corporation. He is also a director of the Canadian Public Accountability Board, which regulates the auditors of public issuers in Canada. Mr. Bourne has over 30 years experience including eight years as the Executive Vice President and Chief Financial Officer of TransAlta Corporation, President of TransAlta Power L.P. as well as serving as the Chief Financial Officer of Canada Post and GE Canada. Mr. Bourne was appointed Interim Chief Executive Officer of SNC Lavalin Group Inc. on March 25, 2012 until the appointment of a new CEO in October 2012. Mr. Bourne obtained a Bachelor of Commerce degree at Mount Allison University. He has completed the ICD Corporate Governance College Director Education Program and has received the ICD.D designation as well as the F.ICD (Fellowship) award.

Mr. Grandey has extensive experience in the nuclear and mining industries, in business development and finance. He is the former President and Chief Executive Officer of Cameco Corporation. Mr. Grandey was Vice Chairman of the Concord Business Group and President of Energy Fuels Nuclear. He currently serves on the boards of Potash Corporation of Saskatchewan, Rare Element Resources Ltd. and Sandspring Resources Ltd. Mr. Grandey was a director of Cameco Corporation. He has a degree in geophysical engineering from the Colorado School of Mines and a law degree from Northwestern University. Mr. Grandey is a member of the National Board of the Institute of Corporate Directors.

Mr. Korpach has extensive experience in the areas of oil and gas, capital markets, finance and corporate governance. He is a corporate director and retired Vice Chairman of Investment Banking at CIBC World Markets Inc. He has 27 years of investment banking experience working with clients in Canada and globally. During his career, he provided advice on numerous financing and merger and acquisition transactions. Mr. Korpach is a director of Freehold Royalties Ltd. and of Canexus Corporation. He is a past Chair of the Accounting Standards Board of the Canadian Institute of Chartered Accountants. Mr. Korpach received a Bachelor of Commerce degree from the University of Saskatchewan and an MBA from Harvard Business School. He is a Fellow Chartered Accountant and a Chartered Business Valuator. Mr. Korpach has received the designation of ICD.D from the Institute of Corporate Directors and he is a member of the Accounting Policy Advisory Committee of the Institute of Corporate Directors.

Audit Committee Pre-Approval Policies for Non-Audit Services

The Audit Committee has adopted procedures relating to the engagement of non-audit services whereby any non-audit services over \$25,000 must be pre-approved by the Chair of the Audit Committee or the Audit Committee itself and as such, the Corporation is relying on the exemption in Section 2.4 of National Instrument 52-110 *Audit Committees* in respect of de minimis non-audit services.

- 55 -

Audit Committee Oversight

Since January 1, 2014, all recommendations by the Audit Committee to nominate or compensate external auditors have been adopted by the Board of Directors.

The Audit Committee performs a formal written and oral assessment on the performance of the external auditor in connection with the annual audit of Canadian Oil Sands. The Audit Committee also reviews the annual report of the Canadian Public Accountability Board with respect to audit quality and any potential implications for the external auditor of Canadian Oil Sands.

Fees Paid to Auditors

The aggregate fees paid to PricewaterhouseCoopers LLP ("PwC") with respect to 2014 and 2013 were as follows:

Fees Descriptions	2014	2013
Audit Fees	\$430,000	\$391,000
Audit-Related Fees	\$30,000	\$52,340
Tax Fees	\$95,978	\$85,698
All Other Fees	Nil	Nil

Audit services generally relate to reviewing annual and interim financial statements and notes, conducting the annual audit and providing other services regulators may require of auditors as well as reviewing and testing results for internal controls over financial reporting. These may also include services for prospectuses, reports and other documents that are filed with securities regulators or other documents issued for securities offerings.

Audit-related services include consulting on accounting matters and attest services not directly linked to the financial statements that are required by regulators.

Tax services relate to tax compliance, tax advice and tax planning that are beyond the scope of the annual audit. These may include transfer-pricing surveys for the tax authorities, preparing corporate tax returns and advice and consulting on Canadian and United States tax matters, tax implications of capital market transactions and capital tax.

Other services include other professional services that PwC and/or its affiliates provide to Canadian Oil Sands from time to time.

The Audit Committee has restricted the auditors from providing any services that could reasonably be seen as functioning in the role of management, auditing their own work or acting in an advocate role for Canadian Oil Sands. In particular, the external auditor is not to provide bookkeeping functions, actuarial or appraisal services (other than related to tax services), internal audit, human resources, or legal services (other than for French translation services). The Audit Committee has defined what constitutes audit services, audit related services, tax services and other services.

All of the services provided and the amounts paid must be disclosed to the Audit Committee at the Audit Committee meeting immediately following such engagement.

INTEREST OF MANAGEMENT AND OTHERS IN MATERIAL TRANSACTIONS

No director or officer of the Corporation, nor any person or company who beneficially owns, or controls or directs, directly or indirectly, more than 10 per cent of the outstanding Common Shares, nor any associate or affiliate of any such persons, has a material interest, direct or indirect, in any transaction

since January 1, 2012 or during the current financial year that has materially affected or is reasonably expected to materially affect Canadian Oil Sands.

LEGAL PROCEEDINGS AND REGULATORY ACTIONS

There are no legal proceedings to which we are or were a party to, or of which any of our property is or was the subject of, nor are there any proceedings known by us to be contemplated that involves a claim for damages, exclusive of interest and costs, in an amount exceeding 10 per cent of our current assets. In addition, there have not been any: (a) penalties or sanctions imposed against the Corporation by a court relating to securities legislation or by a securities regulatory authority during our 2014 financial year; (b) penalties or sanctions imposed by a court or regulatory body against the Corporation that would likely be considered important to a reasonable investor in making an investment decision; or (c) settlement agreements entered into by the Corporation before a court relating to securities legislation or with a securities regulatory authority during our 2014 financial year.

TRANSFER AGENT AND REGISTRAR

Computershare Trust Company of Canada is the transfer agent and registrar for the Common Shares at its offices in Vancouver, Calgary, Toronto and Montreal. They may be contacted at 600, 530 – 8th Avenue S.W., Calgary, Alberta T2P 3S8; phone (403) 267-6800; facsimile (403) 267-6529.

INTEREST OF EXPERTS

PricewaterhouseCoopers LLP

The Corporation's auditors are PwC, who have prepared an independent auditor's report dated February 24, 2015 in respect of the Corporation's consolidated financial statements with accompanying notes as at and for the years ended December 31, 2014 and 2013. PwC has advised that they are independent with respect to the Corporation within the meaning of the Rules of Professional Conduct of the Institute of Chartered Accountants of Alberta.

GLJ Petroleum Consultants Ltd.

In July 2014, the Corporation appointed GLJ as the independent reserves evaluator for Canadian Oil Sands. The designated professionals of GLJ, as a group, through registered or beneficial interests, directly or indirectly, own less than one per cent of any class of our outstanding securities, including the securities of our associates and affiliates.

MATERIAL CONTRACTS

The following is a list of the material contracts required to be disclosed under National Instrument 51-102 *Continuous Disclosure Obligations* and for which copies may be found at www.sedar.com:

a) Shareholder Rights Plan Agreement dated as of December 31, 2010 between the Corporation and Computershare Investor Services Inc.

The Shareholder Rights Plan was approved by Shareholders on April 29, 2010. See the description of the Shareholder Rights Plan on pages 48 to 49 of this AIF.

b) Ownership and Management Agreement dated March 5, 1975, as amended, among Syncrude Participants and SCL

This agreement outlines and governs the basis upon which the various owners of the Syncrude Project created the Syncrude Joint Venture and how the Syncrude Participants authorize and govern the operation of such project by SCL. There is no term to the agreement. The agreement sets out the requirements for unanimous agreement of the Syncrude Participants to undertake major expansions to the Syncrude Project or to change the operator of the Syncrude Project. Under the terms of the Ownership and Management Agreement, each Syncrude Participant is required to fund its proportionate share of the operating and approved capital expenditures of the Syncrude Project and in turn receives its share of the SCO and other products produced by SCL as operator of the Syncrude Project. Failure to fund by a Syncrude Participant results in the loss by that Syncrude Participant of its share of the SCO and products produced from the Syncrude Project until the other Syncrude Participants have been able to offset the expenditure liability for which the defaulting Syncrude Participant owes.

c) Crown royalty agreements among the Syncrude Participants and Her Majesty the Queen in Right of Alberta, as amended

The agreements set out the basis upon which the Syncrude Participants will pay Crown royalties to the Alberta government in respect of production from various leases in the Syncrude Project. See the description of the Crown royalty agreements on pages 25 to 26 of this AIF.

d) Long term debt instruments

The Corporation is the entity which issues all of the material debt instruments relating to Canadian Oil Sands. All of the Senior Notes issued by the Corporation are guaranteed by COSP and are unsecured, rank pari passu with other senior unsecured debt of the Corporation, and contain certain covenants that place limitations on the sale of assets and the granting of liens or other security interests.

The Senior Notes issued by the Corporation were placed in the United States and Canada under a private placement exemption.

The Senior Notes that were issued prior to December 31, 2010 were amended and restated in connection with and to reflect the Corporation's conversion from an income trust to a corporate structure on December 31, 2010.

(i) <u>Indenture dated as of April 1, 1997, as amended and restated, between the Bank of New York Mellon, as trustee, the Corporation and COSP</u>

On April 1, 1997, the Corporation issued US\$75 million of 8.2 per cent Senior Notes, maturing April 1, 2027, and retired US\$1.05 million during 2000. Interest is payable on the notes semi-annually on April 1 and October 1.

(ii) <u>Indenture dated as of August 24, 2001, as amended and restated, between the Bank of New</u> York Mellon, as trustee, and the Corporation and COSP

On August 24, 2001 the Corporation issued US\$250 million of 7.9 per cent Senior Notes, maturing September 1, 2021. Interest is payable on the notes semi-annually on March 1 and September 1. The Corporation has agreed to maintain its consolidated debt to total capitalization at an amount less than 55 per cent. Unlike the indentures relating to the other issuances of Senior Notes, this indenture contains a provision whereby if the ratings for the unsecured debt of the Corporation fall below investment grade, there is a step up in the amount of interest payable on the notes.

(iii) <u>Indenture dated as of May 11, 2009, as amended and restated, between the Bank of New</u> York Mellon, as trustee, and the Corporation and COSP

On May 11, 2009, the Corporation issued US\$500 million of 7.75 per cent Senior Notes maturing on May 15, 2019. Interest is payable on the notes semi-annually on May 15 and November 15.

(iv) <u>Indenture dated as of March 29, 2012 between the Bank of New York Mellon, as trustee,</u> and the Corporation and COSP

On March 29, 2012, the Corporation issued US\$400 million of 4.5 per cent Senior Notes maturing on April 1, 2022 and US\$300 million of 6.0 per cent Senior Notes maturing on April 1, 2042. Interest is payable on the notes semi-annually on April 1 and October 1.

ADDITIONAL INFORMATION

Additional information relating to Canadian Oil Sands is available through the Internet via SEDAR at www.sedar.com.

In particular, additional information, including with respect to directors' and officers' remuneration and indebtedness, principal holders of the Corporation's securities and securities authorized for issuance under equity compensation plans, is contained in the Corporation's management proxy circular for the Corporation's most recent annual meeting of Shareholders that involved the election of directors. Additional financial information is also provided in the Corporation's consolidated comparative audited financial statements and notes thereto and unaudited MD&A for the year ended December 31, 2014.

SCHEDULE "A"

AUDIT COMMITTEE – TERMS OF REFERENCE

I. PURPOSE

- A. The primary function of the Audit Committee (the "Committee") is to assist the Board of Directors (the "Board of Directors" or the "Board") of Canadian Oil Sands Limited ("COSL") in fulfilling its oversight responsibilities by reviewing:
 - i) the financial information that will be provided to the shareholders of COSL and the public;
 - ii) the systems of internal controls that management and the Board have established, including monitoring the integrity of the controls regarding financial reporting and accounting compliance; and
 - iii) all audit processes.
- B. Primary responsibility for the financial reporting, information systems, risk management and internal controls of COSL is vested in management and is overseen by the Board.
- C. The Committee reviews and receives the reports of the internal auditor, if any exists, as part of the internal control oversight of COSL.
- D. The Committee shall monitor the independence and performance of the external auditors and of the internal auditors of COSL.

II. CONSTITUTION, COMPOSITION AND DEFINITIONS

- A. The Committee shall be composed of not fewer than three directors, none of whom shall be officers or employees of COSL. The Committee shall only be comprised of "independent" directors. An "independent" director is a director who is free from any direct or indirect relationship with COSL that, in the Board's view, would or could reasonably interfere with the exercise of his or her independent judgment. A member must be "independent" within the meaning ascribed thereto in National Instrument 52-110 *Audit Committees*, as amended from time to time. All members of the Committee shall be financially literate, as determined by the Board of Directors. Committee members will include only duly elected directors.
- B. The Committee shall ensure that management advises the external auditors of the names of the Committee members and provides notice of and invites, where appropriate, the external auditors to attend meetings of the Committee. The Committee shall ensure that the external auditors are heard at those meetings on matters relating to the auditor's duties.
- C. The Committee shall meet with the external auditors at least quarterly, and otherwise as it deems appropriate, to consider any matter that the Committee or the external auditors determine should be brought to the attention of the Board or shareholders.

- D. The Committee shall meet at least four times each year. The Chair of the Committee may call additional meetings as required. In addition, a meeting may be called by the Chairman of the Board, the President & Chief Executive Officer, any member of the Committee or by the external auditors.
- E. The Committee shall have the right to determine who shall and who shall not be present at any time during a Committee meeting. The President & Chief Executive Officer and the Chief Financial Officer of COSL are expected to be available to attend the Committee's meetings or portions thereof.
- F. The Board shall appoint members to the Committee. Where a vacancy occurs at any time in the membership of the Committee, the Board may fill it. A majority of the Board may remove any member of the Committee at any time. If a member of the Committee ceases to be a Board member, then such individual shall automatically cease to be a member of the Committee.
- G. The Committee shall be given access to senior management of COSL and all documents as required to fulfill its responsibilities and shall be provided with the resources necessary to carry out its responsibilities.
- H. The Committee shall have the right to:
 - i) engage independent counsel and other advisors as it determines necessary to carry out its duties;
 - ii) to establish and pay the compensation for any advisors employed by the Committee; and
 - iii) to communicate directly with the external auditors and internal auditors.
- I. The Committee provides open venues of communication among management, employees, external auditors and the Board.
- J. The Chairman of the Board shall be a non-voting member of the Committee unless he is a member of the Committee in which case he shall have the same voting rights as any other member of the Committee.
- K. The Secretary to the Committee shall be either the Corporate Secretary or his/her delegate.
- L. Committee meetings may be held in person, by video conference, by means of telephone or other communication facility that permits all persons participating to hear each other.
- M. Notice of the time and place of each meeting may be given orally, or in writing (including by electronic means) or by facsimile to each member of the Committee at least 48 hours prior to the time fixed for such meeting. Notice shall also be given to the external auditors. Any member and the external auditors may, in any manner, waive notice of the meeting. Attendance of a member or the external auditors at a meeting shall constitute waiver of notice of the meeting except where a member or the external auditors attend the meeting for the express purpose of objecting to the transaction of any business on the grounds that the meeting was not lawfully called.

- N. A majority of members, present in person, by videoconference, telephone or other communication facility shall constitute a quorum.
- O. All members of the Committee are expected to allow sufficient time to review meeting materials and be prepared for Committee meetings. Committee members are expected to attend most, if not all, Committee meetings.
- P. The Chair of the Committee shall be appointed by the Board. The Chair shall preside as chair at each Committee meeting, lead Committee discussion on meeting agenda items and report to the Board, on behalf of the Committee, with respect to the proceedings of each Committee meeting. In the event that either the Chair or the Secretary is absent from any meeting, the members present shall designate any director present to act as Chair and shall designate any director, officer or employee of the Company to act as Secretary.

III. DUTIES AND RESPONSIBILITIES

Subject to the powers and duties of the Board, the Committee will perform the following duties:

A. Financial Statements and Other Financial Information

The Committee will review and consider all financial information that will be made publicly available. This includes:

- i) reviewing and recommending approval of the annual financial statements and management's discussion and analysis of COSL and report to the Board before the statements are approved by the Board;
- ii) reviewing and recommending approval of the quarterly unaudited financial statements and management's discussion of COSL and the release of such financial statements and interim management's discussion and analysis to the public together with the press releases thereon to the Board;
- iii) reviewing and recommending to the Board for release any earnings release or guidance document to the public;
- iv) reviewing and recommending to the Board for approval, the financial content of the annual report and of any material reports required by government or regulatory authorities;
- v) reviewing and recommending for approval by the Board the Annual Information Form of COSL:
- vi) reviewing and recommending to the Board for approval the financial content in any prospectus or offering memorandum;
- vii) reviewing and discussing the appropriateness of accounting policies and financial reporting practices used by COSL;
- viii) reviewing and discussing any significant proposed changes in financial reporting and accounting policies and practices to be adopted by COSL;

- ix) reviewing and discussing any new or pending developments in accounting and reporting standards that may materially affect COSL;
- x) reviewing and assessing the appropriateness of management's key estimates and judgments that may be material to financial reporting;
- xi) reviewing and discussing with the internal auditors any matters which affect or may reasonably be expected to affect the accuracy or robustness of reporting as such relate to the financial statements or other financial disclosure matters;
- xii) reviewing and discussing with management the use of "pro forma" or non-GAAP financial information and earnings guidance contained in news releases, any other public disclosure or any filings with the securities regulators and considering whether the information is consistent with the information contained in the financial statements of COSL; and
- xiii) reviewing and reassessing annually that adequate procedures are in place to review any other corporate disclosure derived or extracted from financial statements.

B. Financial Risk Management, Internal Control and Disclosure Control Systems

The Committee will review and obtain reasonable assurance that the financial risk management, internal control and disclosure control systems are operating effectively to produce accurate, appropriate and timely management of financial risks and financial information. This includes:

- i) review, at least annually, the financial risk management policies and practices of COSL as such relate to financial matters and accounting, it being recognized that the Board is responsible for the review of the overall risk management affecting COSL:
- ii) obtain reasonable assurance from management or external sources as deemed appropriate that the disclosure control systems are reliable and the systems of disclosure and internal controls are properly designed and effectively implemented through discussions with and reports from management, the internal auditor and the external auditor, as deemed appropriate by the Committee;
- iii) review management steps to implement and maintain appropriate internal control procedures including a review of policies, including without limitation, internal controls over marketing;
- iv) monitor compliance with statutory and regulatory obligations;
- establish procedures for the receipt, retention and treatment of complaints received by COSL regarding accounting, internal accounting controls or auditing matters and establish procedures so that the confidential, anonymous submission by employees of concerns regarding questionable accounting or auditing matters are handled appropriately;

- vi) review the report from the Risk Management Committee regarding any credit or financial risk or violations of applicable marketing policies as part of the Committee's oversight of financial risk management for COSL; and
- vii) review management's monitoring of compliance with COSL's Code of Business Conduct.

For greater certainty, the Committee will review and assess the internal controls and disclosure controls as part of the certification process regarding financial statements and financial disclosure. However, the review and overall assessment of risk management and control processes related to non-financial matters shall remain with the Board.

C. External Audit

The external auditors shall report directly to the Committee. The Committee will oversee, and review the planning and results of external audit activities and the ongoing relationship with the external auditors.

This includes:

- i) review and assess the performance and recommend to the Board, for shareholder approval, the appointment and the remuneration of the external auditors:
 - a) assess the firm's qualifications;
 - b) assess the auditor's performance in the conduct of the annual audit;
 - c) conduct a periodic comprehensive review of the audit firm;
 - d) review the Annual Report of CPAB concerning audit quality in Canada, and discuss any implications for COSL; and
 - e) review any reports issued by CPAB regarding the audit of COSL.
- ii) meet with the external auditors to discuss quarterly and annual financial statements of COSL and the auditors' reports thereon;
- iii) review, approve and report to the Board the annual external audit plan and associated fees that the plan should include;
- iv) review with the Board:
 - a) critical accounting policies and estimates and alternatives to such policies and estimates;
 - b) the assessment of accounting risks used to establish areas of focus for the annual audit:
 - c) the materiality standard to be applied during the annual audit;
 - d) any significant accounting or financial reporting issues;

- e) periodic interim reviews of the progress of the annual audit;
- f) reports of any difficulties encountered, or restriction imposed by management, during the annual audit;
- g) if appropriate, the auditors' evaluation of the system of internal controls, procedures and documentation for COSL;
- h) the post audit or management letter containing any findings or recommendation of the external auditors, including management's response thereto and the subsequent follow-up to any identified disclosure or internal control weaknesses; and
- i) any other material matters the external auditors bring to the Committee's attention.
- v) review and pre-approve the non-audit services to be provided by the external auditors' firm or its affiliates (including estimated fees), and consider the impact on the independence of the external audit; where circumstances warrant, this pre-approval may be delegated to the Chair of the Committee;
- vi) meet periodically, and at least quarterly, with the external auditors without management present;
- vii) meet periodically, and at least quarterly, with management, without the external auditors present;
- viii) review any decision by COSL to hire employees or former employees of COSL's current or former external auditors; and
- ix) discuss and review with the external auditor, all relationships such auditor has with COSL as part of the assessment of the independence of the external auditor.

D. Internal Audit

The Committee will

- i) review the internal audit functions including:
 - (A) the purpose, authority and organizational reporting lines;
 - (B) the annual internal audit plan, budget and staffing thereof; and
 - (C) the results of the quarterly reporting memos and of the semi-annual and annual internal audit reports; and
- ii) review, with the Chief Financial Officer, the Controller and others, as appropriate, the internal system of audit controls and the results of internal audits and consider the findings and the appropriateness of follow-up plans of the internal auditor.

E. Tax

The Committee will

- i) review and approve any material changes to the corporate structure related to tax planning as proposed by management for COSL;
- ii) review all material tax issues; and
- iii) review quarterly any material changes in COSL or its subsidiaries tax position or any material changes to the taxability of COSL and/or its subsidiaries.

F. Other

The Committee will

- i) review material litigation as such impacts financial reporting;
- ii) review policies and procedures for the review and approval of directors' and officers' expenses and perquisites, including the use of corporate assets, and consider the results of any review of these areas by an internal audit function, if available, or by the external auditors or a third party consultant, as the Committee deems applicable;
- iii) review and approve a summary of the Committee's composition and responsibilities as well as summary of any audit, audit-related and other services by the external auditors for inclusion in the public disclosure documentation of COSL, including without limitation, any such disclosure contained in a management proxy circular;
- iv) review any related party transactions between COSL and the directors and officers of COSL;
- v) review any legal and regulatory matters that may have a material impact on the interim or annual financial statements that are brought to the attention of any member of the Committee or the Board:
- vi) conduct or authorize investigation into any matters within the Committee's scope of responsibilities. The Committee shall be empowered to retain independent accountants or others to assist it in the conduct of any investigation. Without limiting the foregoing, the Committee shall have the authority to establish procedures for the receipt, retention and treatment of:
 - (A) Complaints COSL may receive regarding accounting, internal accounting controls, or auditing matters; and
 - (B) Confidential, anonymous submissions from COSL employees expressing concern regarding questionable accounting or auditing matter;

- vii) approve the appointment, re-assignment or removal of the Chief Financial Officer of COSL, subject to the recommendation of the Corporate Governance and Compensation Committee and the final approval of the Board;
- viii) approve the appointment, re-assignment or removal of the internal auditor, if any exists, of COSL, subject to the recommendation of the Corporate Governance and Compensation Committee and the final approval of the Board; and
- ix) encourage open communication and co-operation between the external and internal auditors including, where appropriate, the reliance by the external auditor on some of the work performed by the internal auditor.

IV. ACCOUNTABILITY

The Committee shall report its discussions to the Board by either distributing the minutes of its meetings or a written summary of such discussions or by oral report at the next Board meeting. Any sensitive materials shall be kept by the Corporate Secretary and/or the Chairman of the Committee.

The Committee shall conduct a review of the Committee's effectiveness at least annually and follow up on any suggested improvements that are identified out of such review or otherwise brought to the attention of the Committee.

V. REVIEW

The Committee shall review these terms of reference at least annually or, where circumstances warrant, at such short interval as the Committee deems appropriate or necessary, to determine if further additions, deletions or other amendments are required.

SCHEDULE "B"

FORM 51-101F2

REPORT ON RESERVES DATA BY INDEPENDENT QUALIFIED RESERVES EVALUATOR OR AUDITOR

To the board of directors of Canadian Oil Sands Limited (the "Company"):

- 1. We have evaluated the Company's reserves data as at December 31, 2014. The reserves data are estimates of proved reserves and probable reserves and related future net revenue as at December 31, 2014, estimated using forecast prices and costs.
- 2. The reserves data are the responsibility of the Company's management. Our responsibility is to express an opinion on the reserves data based on our evaluation.

We carried out our evaluation in accordance with standards set out in the Canadian Oil and Gas Evaluation Handbook (the "COGE Handbook") prepared jointly by the Society of Petroleum Evaluation Engineers (Calgary Chapter) and the Canadian Institute of Mining, Metallurgy & Petroleum (Petroleum Society).

- 3. Those standards require that we plan and perform an evaluation to obtain reasonable assurance as to whether the reserves data are free of material misstatement. An evaluation also includes assessing whether the reserves data are in accordance with principles and definitions presented in the COGE Handbook.
- 4. The following table sets forth the estimated future net revenue (before deduction of income taxes) attributed to proved plus probable reserves, estimated using forecast prices and costs and calculated using a discount rate of 10 percent, included in the reserves data of the Company evaluated by us for the year ended December 31, 2014, and identifies the respective portions thereof that we have audited, evaluated and reviewed and reported on to the Company's board of directors:

	Description and	Location of Reserves (Country or Foreign	Net Present Value of Future Net Revenue (before income taxes, 10% discount rate – M\$)			
Independent Qualified Reserves Evaluator	Preparation Date of Evaluation Report	Geographic Area)	Audited	Evaluated	Reviewed	Total
GLJ Petroleum Consultants	Corporate Summary February 5, 2015	Canada	-	12,478	-	12,478

- 5. In our opinion, the reserves data respectively evaluated by us have, in all material respects, been determined and are in accordance with the COGE Handbook, consistently applied. We express no opinion on the reserves data that we reviewed but did not audit or evaluate.
- 6. We have no responsibility to update our reports referred to in paragraph 4 for events and circumstances occurring after their respective preparation dates.

7. Because the reserves data are based on judgements regarding future events, actual results will vary and the variations may be material.

EXECUTED as to our report referred to above:

GLJ Petroleum Consultants Ltd., Calgary, Alberta, Canada, February 23, 2015

(signed) "Tim Freeborn" Tim Freeborn, P. Eng. Vice President

SCHEDULE "C"

FORM 51-101F3

REPORT OF MANAGEMENT AND DIRECTORS ON OIL AND GAS DISCLOSURE

Report of Management and Directors on Reserves Data and Other Information

Management of Canadian Oil Sands Limited (the "Company") are responsible for the preparation and disclosure of information with respect to the Company's oil and gas activities in accordance with securities regulatory requirements. This information includes reserves data, which are estimates of proved reserves and probable reserves and related future net revenue as at December 31, 2014, estimated using forecast prices and costs.

An independent qualified reserves evaluator has evaluated the Company's reserves data. The report of the independent qualified reserves evaluator will be filed with securities regulatory authorities concurrently with this report.

The Reserves, Marketing Operations and Environmental, Health and Safety Committee (the "Reserves Committee") of the Board of Directors of the Company has:

- (a) reviewed the Company's procedures for providing information to the independent qualified reserves evaluator;
- (b) met with the independent qualified reserves evaluator to determine whether any restrictions affected the ability of the independent qualified reserves evaluator to report without reservation; and
- (c) reviewed the reserves data with management and the independent qualified reserves evaluator.

The Reserves Committee of the Board of Directors has reviewed the Company's procedures for assembling and reporting other information associated with oil and gas activities and has reviewed that information with management. The Board of Directors has, on the recommendation of the Reserves Committee, approved:

- (a) the content and filing with securities regulatory authorities of Form 51-101F1 containing reserves data and other oil and gas information;
- (b) the filing of Form 51-101F2 which is the report of the independent qualified reserves evaluator on the reserves data; and
- (c) the content and filing of this report.

Because the reserves data are based on judgements regarding future events, actual results will vary and the variations may be material.

CANADIAN OIL SANDS LIMITED

Signed "Ryan M. Kubik" Signed "Darren K. Hardy"

Name: Ryan M. Kubik Name: Darren K. Hardy

Title: President and Chief Executive Title: Senior Vice President, Operations

Officer

Signed "Brant G. Sangster" Signed "Wesley R. Twiss"

Name: Brant G. Sangster Name: Wesley R. Twiss

Title: Director Title: Director

February 24, 2015